

PLAINRIDGE PARK

Q4 2023 REPORT



RETAIL SPORTS WAGERING REVENUE AND TAXES

Year	Quarter	Taxable Sports Wagering Revenue	Sports Wagering Taxes
	Q1	\$972,663	\$145,899
	Q2	\$630,385	\$94,558
2023	Q3	\$575,136	\$86,270
	Q4	\$902,732	\$135,410
	Total	\$3,080,916	\$462,137

In addition to the Retail Sportsbook, Plainridge Park has 20 sports wagering kiosks.





GAMING REVENUE AND TAXES

Year	Quarter	Net Slot Revenue	State Taxes	Race Horse Taxes	Total Taxes
	Q1	\$33,730,006	\$13,492,002	\$3,035,701	\$16,527,703
	Q2	\$36,607,522	\$14,643,009	\$3,294,677	\$17,937,686
2022	Q3	\$36,659,335	\$14,663,734	\$3,299,340	\$17,963,074
	Q4	\$36,066,338	\$14,426,558	\$3,245,970	\$17,672,528
	Total	\$143,063,201	\$57,225,303	\$12,875,688	\$70,100,991
	Q1	\$38,463,638	\$15,385,455	\$3,461,727	\$18,847,183
2023	Q2	\$39,147,502	\$15,659,001	\$3,523,275	\$19,182,276
	Q3	\$40,057,478	\$16,022,991	\$3,605,173	\$19,628,164
	Q4	\$37,967,705	\$15,187,082	\$3,417,093	\$18,604,176
	Total	\$155,636,323	\$62,254,529	\$14,007,269	\$76,261,798





LOTTERY SALES

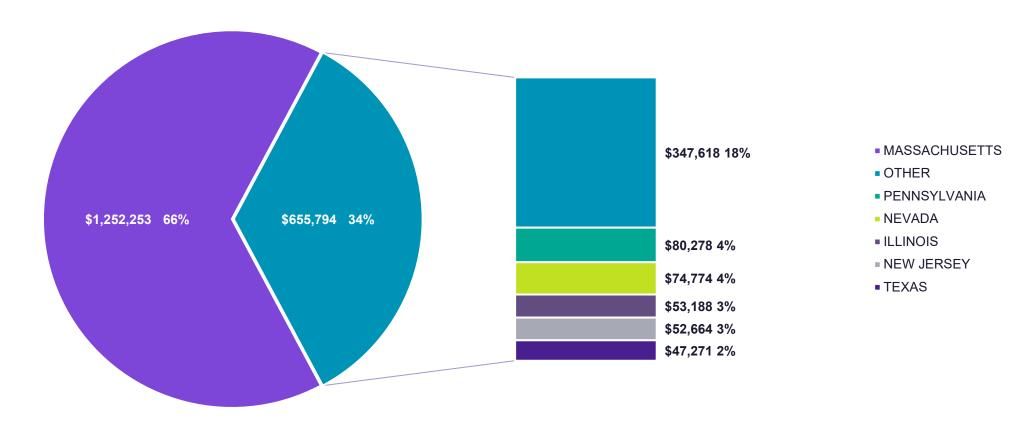
Quarter	2023	2022	\$ Difference	% Difference
Q1	\$588,793	\$507,710	\$81,083	16.0%
Q2	\$645,963	\$485,744	\$160,219	33.0%
Q3	\$656,103	\$529,297	\$126,806	24.0%
Q4	\$594,279	\$532,016	\$62,263	11.7%
Total	\$2,485,138	\$2,054,767	\$433,371	20.9%

- PPC currently has five instant ticket machines and three online terminals
- We previously had four online terminals. One was removed, by the Lottery, for the Sportsbook / Bar renovation



SPEND BY STATE

Q4 2023 Total Qualified Spend By State

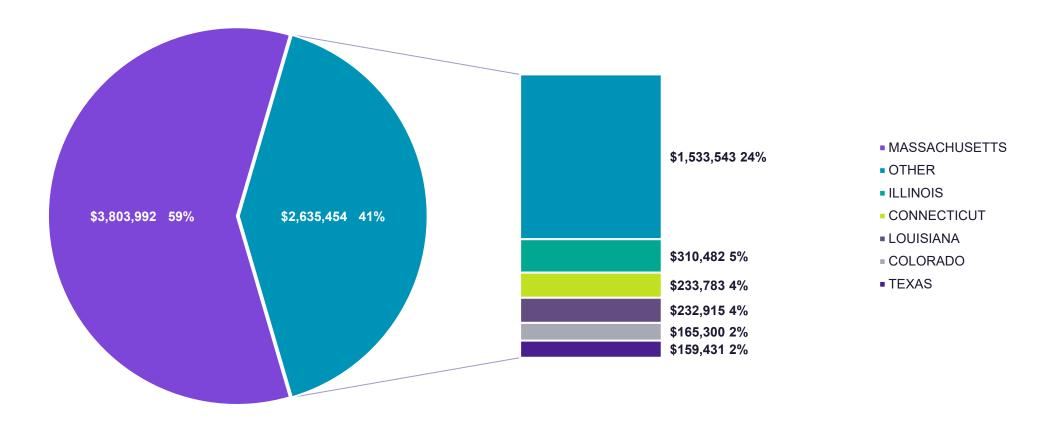






SPEND BY STATE

Full Year 2023 Total Qualified Spend By State

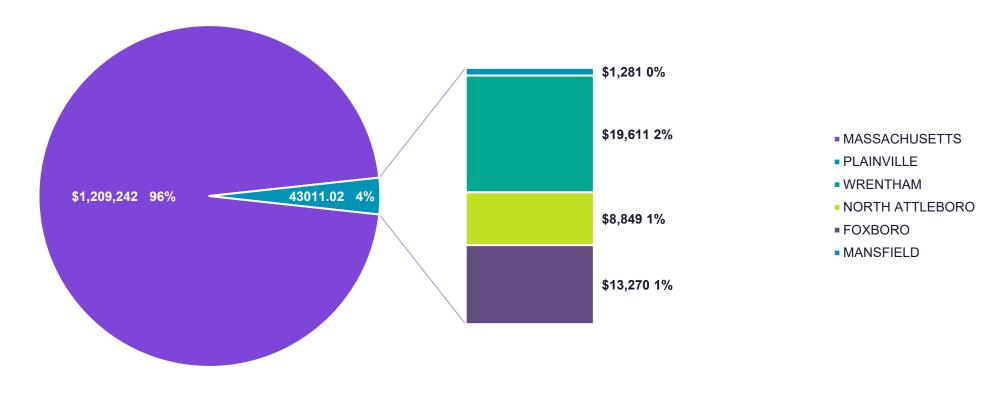






LOCAL SPEND

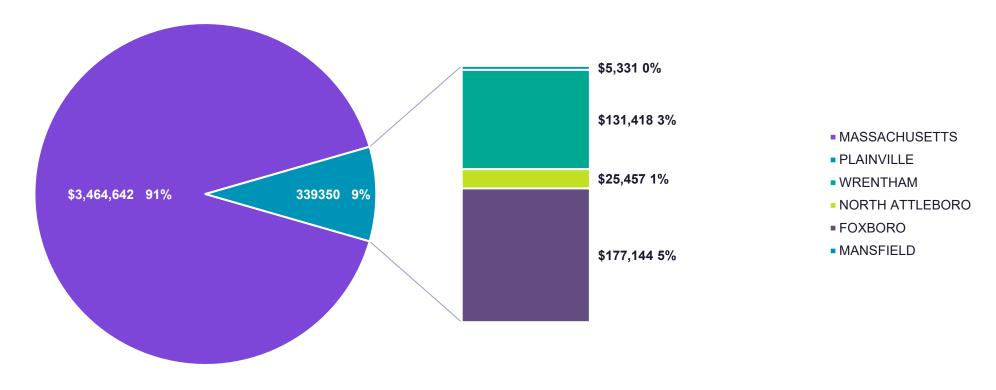
Q4 2023 Massachusetts vs Host & Surrounding Community Qualified Spend





LOCAL SPEND

Full Year 2023 Massachusetts vs Host & Surrounding Community Qualified Spend

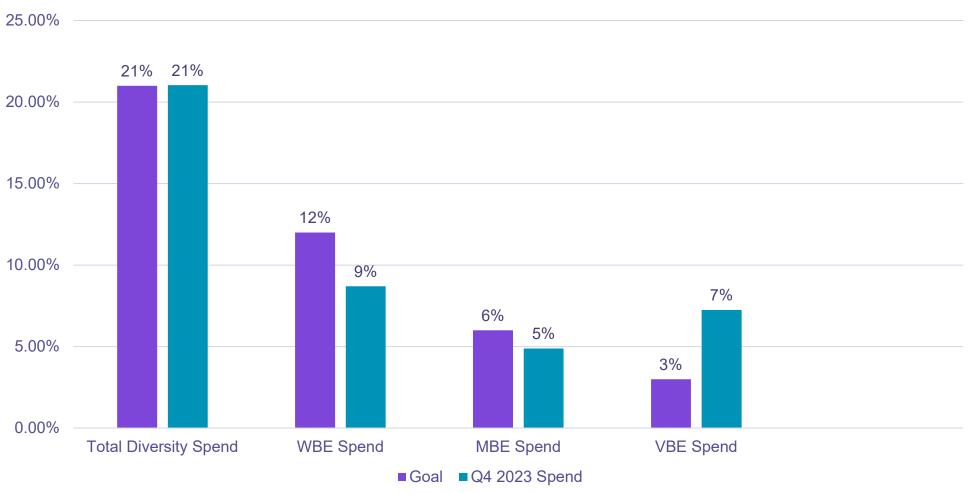






VENDOR DIVERSITY















VENDOR DIVERSITY

Full Year 2023 vs Goal











DIVERSE SPEND

Category ¹	Q4 2023	Q3 2023	\$ Difference	% Difference
WBE	\$137,042	\$215,550	(\$78,508)	(36.42%)
MBE	\$76,860	\$129,069	(\$52,209)	(40.45%)
VBE	\$132,476	\$72,922	\$59,554	81.67%
Total Diverse Spend	\$346,377	\$417,541	(\$71,164)	-17.04%
Qualified Spend	\$1,908,047	\$1,788,935	\$119,112	6.66%

¹ Includes vendors that are certified in multiple diversity categories. Spend is reported in all qualified categories.





COMPLIANCE

Month			m Entering blishment	Expired, Invalid, No ID	Fake ID	Minors and Underage Escorted from the Gaming Area	Minors and Underage found Gaming at Slot Machines	Escorted	Minors and Underage found Sports Wagering	Minors and Underage Consuming Alcoholic Beverages
	Total	Minors ¹	Underage ²							
October	63	1	11	51	0	0	0	0	0	0
November	71	8	12	51	0	0	0	0	0	0
December	77	8	13	56	0	2	1	0	0	0
Total	211	17	36	158	0	2	1	0	0	0

¹ Person under 18 years of age

² Person 18-21 years of age



EMPLOYMENT¹: ALL EMPLOYEES²

Employee Category	Percentage Goal	Total # of Employees in Category	Q4-23 Actual Percentage of Total Employees	Q3-23 Actual Percentage of Total Employees
Diversity	15%	125	29%	26%
Veterans	2%	15	3%	4%
Women	50%	275	47%	46%
Local ³	35%	142	32%	32%
MA Employees		275	63%	63%

¹ All employees referenced in this slide were current as of Q4 2023

³ Local includes Attleboro, Foxboro, Mansfield, North Attleboro, Plainville & Wrentham

	Employees	Full-Time	Part-Time	Seasonal
Total	438	284	154	0
% of Total	100%	65%	35%	0%



² Total number of employees Q4 2023: 438

EMPLOYMENT¹: SPORTSBOOK²

Employee Category		Actual Percentage of Total Employees
Diversity	3	17%
Veterans	0	0 %
Women	4	22 %
Local ³	3	17%
Full-Time	9	50%





¹ All employees referenced in this slide were current as of Q4 2023

² Total number of **Sportsbook employees (does not include Sports restaurant employees)** Q4 2023:18

³Local includes Attleboro, Foxboro, Mansfield, North Attleboro, Plainville & Wrentham

EMPLOYMENT¹: SUPERVISOR AND ABOVE²

Employee Category		Actual Percentage of Total Employees
Diversity	12	15 %
Veterans	4	5 %
Women	27	35 %

¹ All employees referenced in this slide were current as of Q4 2023





² Total number of Supervisor and Above Q4 2023: 81

PPC CARES: OUR DEVELOPMENT

Creating Outstanding Leaders



planning and team building for success



creating a path for new leaders



above & beyond team members



making New connections



Red Cross training



growing in the organization



inspiring women to pursue leadership roles



PPC CARES: OUR TEAM Engaged Team Members







creating a path for *entrepreneurs*



engaged & present



promoting our joy



baking is very competitive



changing and embracing enjoyment



inspiring women to make *strides*



PPC CARES: OUR COMMUNITY Partnering Success



raising *funds* and awareness



Delivering Coats to *Veterans*



Meet & greet business members







Providing support & funds



serving and protecting



calling to duty and ready to serve

