

## Gaming Revenue & Taxes



|      | Net   | Slot Revenue  | State<br>Taxes | Race Horse<br>Taxes | Total<br>Taxes |  |
|------|-------|---------------|----------------|---------------------|----------------|--|
|      | 1st   | \$42,196,904  | \$16,878,761   | \$3,797,722         | \$20,676,483   |  |
| 2018 | 2nd   | \$44,075,466  | \$17,630,187   | \$3,966,791         | \$21,596,978   |  |
| 2016 | 3rd   | \$44,849,341  | \$17,939,737   | \$4,036,441         | \$21,976,177   |  |
|      | 4th   | \$40,467,919  | \$16,187,167   | \$3,642,113         | \$19,829,280   |  |
|      | Total | \$171,589,630 | \$68,635,852   | \$15,443,067        | \$84,078,918   |  |
| 2019 | 1st   | \$40,910,743  | \$16,364,297   | \$3,681,967         | \$20,046,264   |  |
|      | 2nd   | \$42,447,535  | \$16,979,014   | \$3,820,278         | \$20,799,292   |  |
|      | 3rd   |               |                |                     |                |  |
|      | 4th   |               |                |                     |                |  |
|      | Total | \$83,358,278  | \$33,343,311   | \$7,502,245         | \$40,845,556   |  |

# **Lottery Sales**



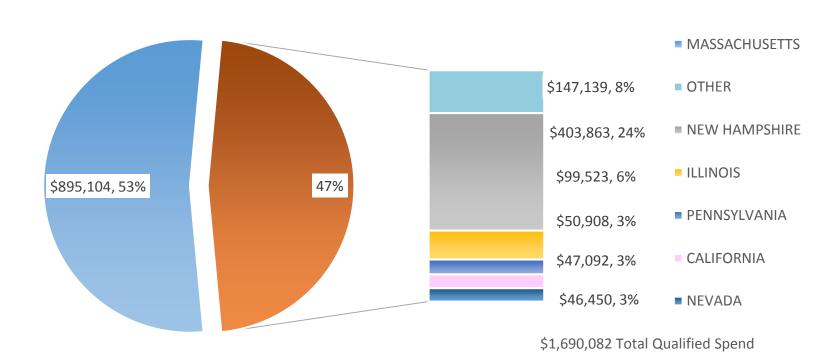
| Quarter | 2018        | 2019      | \$ Difference | % Difference |
|---------|-------------|-----------|---------------|--------------|
| 1st     | \$894,938   | \$868,238 | (\$26,700)    | -2.98%       |
| 2nd     | \$934,290   | \$885,603 | (\$48,687)    | -5.21%       |
| 3rd     | \$937,875   |           |               |              |
| 4th     | \$867,419   |           |               |              |
| Total   | \$3,634,522 |           |               |              |

- PPC currently has 5 instant ticket machines and 4 online terminals
- Prior to the Casino opening the Property had 1 instant ticket machine and 2 online machines

# Spend by State



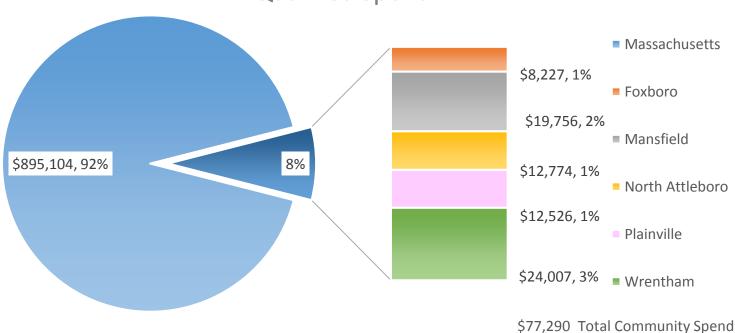
#### Q2 2019 Total Qualified Spend By State



## Local Spend

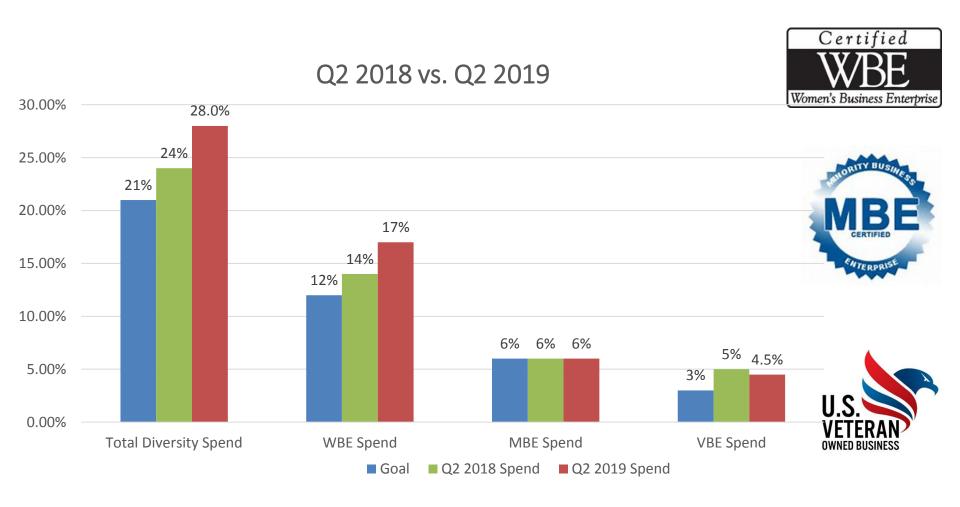


### Q2 2019 Massachusetts vs Host & Surrounding Community Qualified Spend



# **Vendor Diversity**



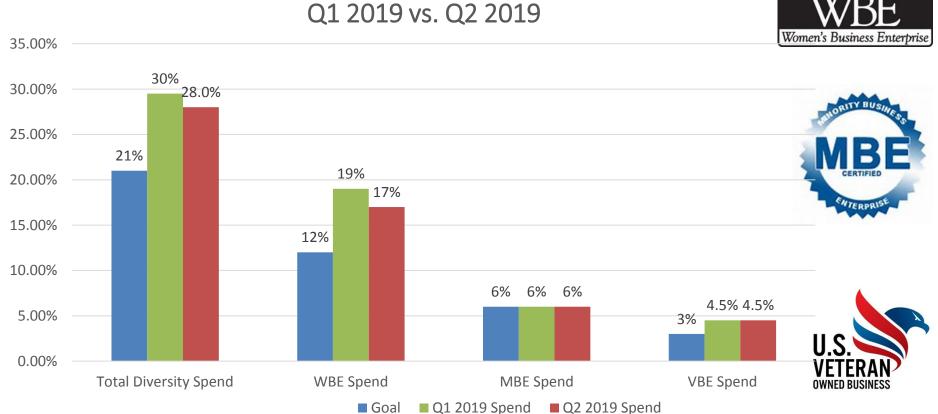


## **Vendor Diversity**



Certified





# Employment



As of June 30, 2019:

|            | <b>Employees</b> | <b>Full-Time</b> | <b>Part-Time</b> | Seasonal |
|------------|------------------|------------------|------------------|----------|
| Totals     | 461              | 308              | 141              | 12       |
| % of Total | 100%             | 67%              | 31%              | 3%       |

|               | <b>Employees</b> |
|---------------|------------------|
| Diversity     | 26%              |
| Veterans      | 5%               |
| Massachusetts | 61%              |
| Local         | 33%              |
| Male/Female   | 49%/51%          |

# Compliance



| Month | Number of<br>Patron ID<br>Checks | Prevented from entering<br>gaming Establishment |                     |                       | Expired,<br>Invalid,<br>no ID | Fake ID | Escorted | Underage<br>gambling at<br>slot | Minors and<br>Underage<br>consuming<br>alcoholic<br>beverages |
|-------|----------------------------------|---|---------------------|-----------------------|-------------------------------|---------|----------|---------------------------------|---|
|       |                                  | Total   | Minors <sup>1</sup> | Underage <sup>2</sup> |                               |         |          |                                 |   |
| April | 6,039                            | 151   | 5                   | 29                    | 117                           | 0       | 0        | 0                               | 0   |
| May   | 7,060                            | 176   | 6                   | 48                    | 121                           | 1       | 1        | 0                               | 0   |
| June  | 5,721                            | 185   | 15                  | 52                    | 117                           | 1       | 0        | 0                               | 0   |
| Total | 18,820                           | 512   | 26                  | 129                   | 355                           | 2       | 1        | 0                               | 0   |

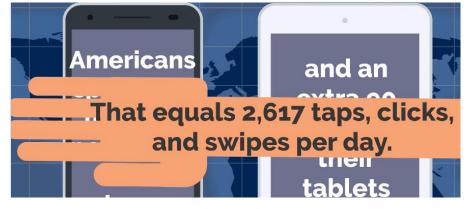
- 1 Person is under 18 years of age
- 2 Person is 18-21 years of age

## Women Leading at Penn



July - Work Life Balance – Panel Discussion







Remember

If work / life balance exists, you must build it.

## **Local Community**



- For Kid's Sake Foundation
- Gilly's House Inc.
- Granite City
- Guide Dogs of America
- KP Boys Soccer Fund
- Make A Splash
- New Hope
- North Attleboro ANGP Inc.
- North Attleboro/Plainville Rotary Club
- Plainville Senior Center
- Relay For Life
- URRC Golf Tournament











# Q2 Sponsorships









WRENTHAM VILLAGE



- Wrentham Outlets
- TPC
- Fenway Concert Series
- Beasley Media Group





## Marketing Highlights



- Outdoor Concert Series
- mycash to Free Slotplay Conversion
- Cross Property Visitation Bruins/Blues



### INTRODUCING OWNERS CREDITS

An exceptional selection of gifts. You choose how to be rewarded.





