







REVENUE



Revenue

MONTH	MA SW TAXES COLLECTED	HANDLE	TOTAL SW REVENUE
OCTOBER	\$3,708.75	\$324,173.45	\$18,543.74
NOVEMBER \$4,779.69		\$194,589.38	\$23,898.47
DECEMBER	DECEMBER \$7,598.06		\$37,990.30
TOTAL	\$16,086.50	\$1,017,659.84	\$80,432.51



WORKFORCE/WORKFORCE DIVERSITY



Workforce / Workforce Diversity

Total Employees: 115 Full Time Employees

Mass Employees: 0

Women: 19

# OF EMPLOYEES IN EACH CATEGORY	MINORITY	WOMEN	VETERAN	MA RESIDENT	TOTAL EMPLOYEES
EXECUTIVE	2 40%	0 0%	0 0%	0 0%	5
MANAGER, SUPERVISOR	5 2.6%	3 15.8%	0 0%	0 0%	19
ENTRY LEVEL, NON-MANAGER	45 73.7%	16 26.2%	0 0%	0 0%	61
TOTALS	52 45.2%	19 16.5%	0 0%	0 0%	115

Employment Diversity Efforts:

In Q4 of 2023, we have made efforts in increasing our recruiting pipeline with a diverse candidate pool including women, minorities and veterans which resulted in 6 additional females joining the organization, on our Engineering, Finance, & Operations teams.

We will still continue to engage with various communities to increase our DEI efforts.

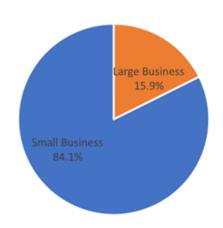


VENDOR/SUPPLIER SPEND/ SUPPLIER DIVERSITY

Supplier / Vendor Overview: Small Businesses

Suppler / Vendor Ecosystem

Supplier/Vendor DEI Insights

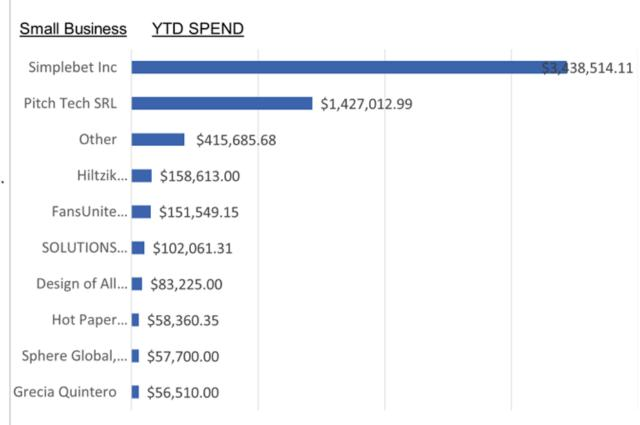


Small Business Partners:

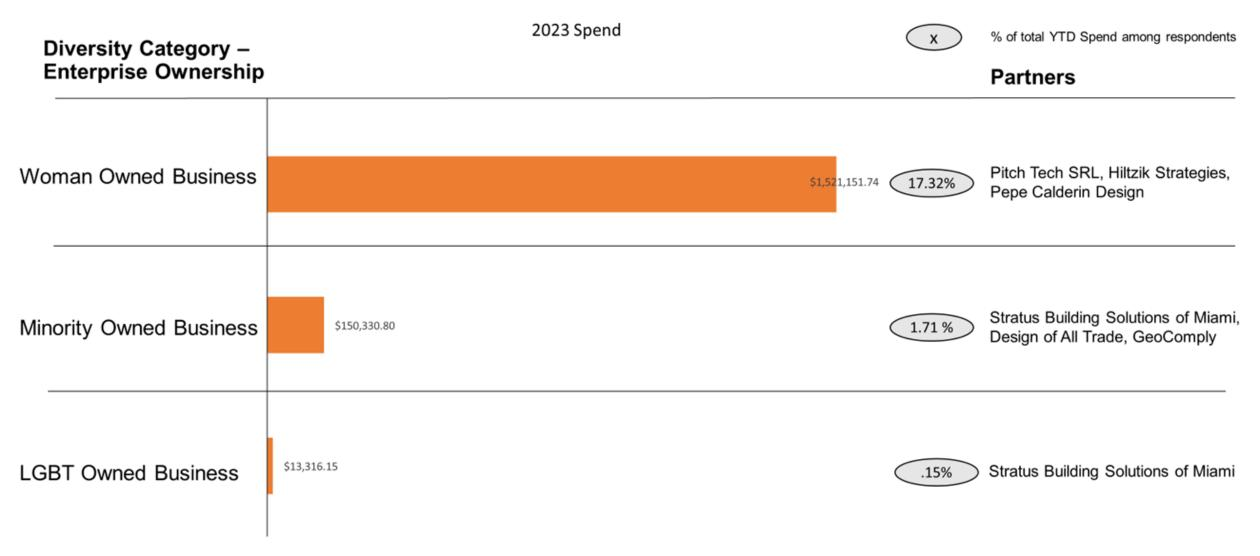
Simplebet Inc
Pitch Tech SRL
Hiltzik Strategies
FansUnite Entertainment Inc.
SOLUTIONS SJM LLC
Design of All Trade
Hot Paper Lantern LLC
Sphere Global LLC

84.1% of our partners self identify as a small business.

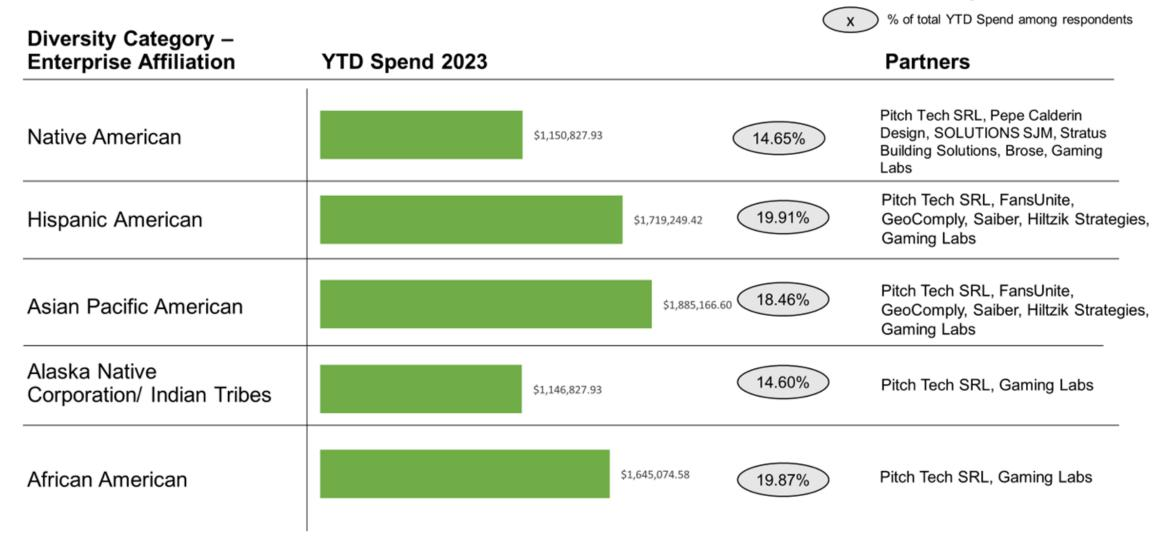
Breakdown of Small Business Spend



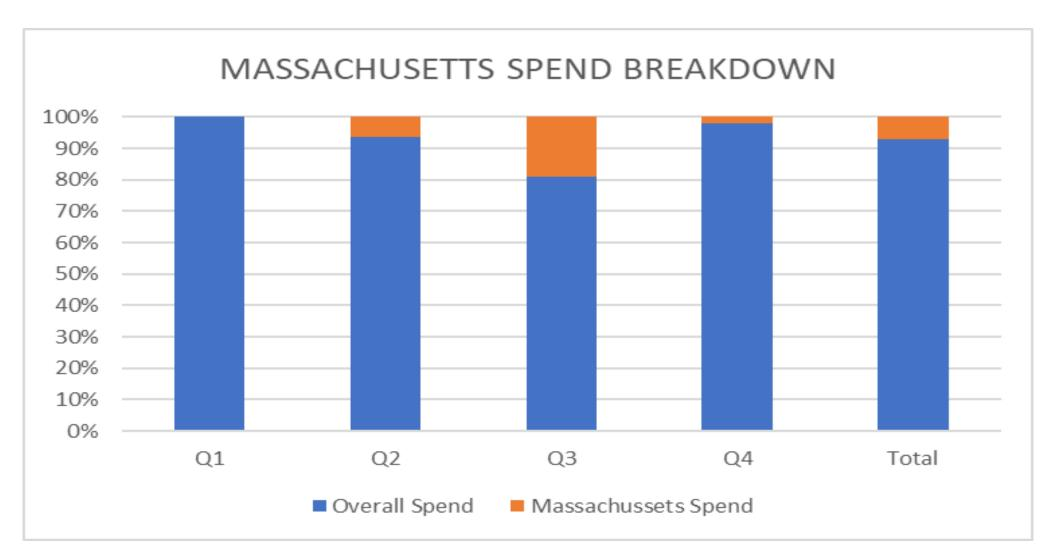
Supplier / Vendor Overview: Ownership Diversity



Supplier / Vendor Overview: Affiliation Diversity



Supplier / Vendor Overview: Spend Breakdown






COMPLIANCE

betr 🗲

Minors/Underage Access

There were no cases of minors/underaged access to our platform during the reporting period. Betr did report a case of suspected account takeover to the MGC.



Account Suspended Due To Underage Activity

Turned Over To Proper Law Enforcement by SW Operator

Found Sports Wagering Or Attempting To Sports Wager on a Sports Wagering Platform



RESPONSIBLE GAMING



Responsible Gaming User Limits Data

Limit Type	Limit Duration	Q4 –New Users with a Limit	Q1-Q4 Total Users With a Limit Q4% New Limits/Actives		Q1-Q4% Limits/Actives
	Day	35	89	1.8%	1.5%
Deposit	Month	554	2199	28.2%	36.4%
	Week	28	72	1.4%	1.2%
Deposit Total		617	2360	31.4%	39.0%
Single Wager		11	17	0.6%	0.3%
Single Wager Total		11	17	0.6%	0.3%
Wager	Day	7	26	0.4%	0.4%
	Month	5	18	0.3%	0.3%
	Week	4	20	0.2%	0.3%
Wager Total		16	64	0.8%	1.1%
Grand Total		644	2441	32.8%	40.4%

Q1-Q4 Active Base	6040	
Q4 Active Base	1966	



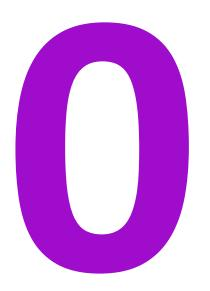
Responsible Gaming User Limits Data (Continued)

Active Base	Number of Actives	
Q1-Q4 Active Base	6040	
Q4 Active Base	1966	

# Of Timeouts for Q4				
Timeout	# of Timeouts	% of Active Base with Timeout		
New Timeout	8	0.4%		
On-Going Timeout	15	0.8%		
Total	23	1.2%		

Timeout Duration for Q4					
Average	# Enrolled for 72 hrs.	# Enrolled for 73 hrs 1 month	# Enrolled for 1 -6 months	# Enrolled for over 6 months	
208 Days	0	4	3	16	

VSE Enrollment



Betr had zero VSE enrollees this quarter





BETR SW QUARTERLY

