

#### **MassGaming Access and Opportunity Committee Meeting**

#### NOTICE OF MEETING and AGENDA

Pursuant to the Massachusetts Open Meeting Law, G.L. c. 30A, §§ 18-25, notice is hereby given of a meeting of the Access and Opportunity Committee.

The meeting will take place: Tuesday, February 14, 2017 10:30 AM-12:30 PM

The New England Regional Council of Carpenters, 750 Dorchester Avenue, Boston, MA 02125

CALL TO ORDER/INTRODUCTIONS - Jill Lacey Griffin, MGC Director of Workforce, Supplier and Diversity Development

**APPROVAL OF MINUTES - 1/10/2017** 

**RECOGNITION OF MARK ERLICH** 

Bruce Stebbins, MGC Commissioner

**REPORT:** 

Wynn Design/Construction Activity

- Labor Outcomes to Date
- Contractor Outcomes to Date
- Upcoming Construction Activity

**Jennie Peterson,** Manager, Development

**COMMITTEE MEMBER DISCUSSION** 

**COMMUNITY INPUT** 

REPORT:

MGM Design/Construction Activity

- o Labor Outcomes to Date
- Contractor Outcomes to Date
- Upcoming Construction Activity

**Chelan Brown,** Diversity Specialist, Construction & Operations

**Jason Rosewell,** Executive Director of Design and Construction

**COMMITTEE MEMBER DISCUSSION** 

**COMMUNITY INPUT** 

**ADDITIONAL DISCUSSION TOPICS** 

AOC Web Page

**Jill Lacey Griffin,** Director of Workforce, Supplier and Diversity Development

Next MGC Access and Opportunity Committee Meeting Tuesday, MARCH 14, 2017 10:30 AM-12:30 PM

Springfield Technical Community College, Scibelli Hall, 1 Armory Square, Springfield, MA 01105

**ADJOURN** 

I certify that on this date, this Notice was posted as "MassGaming Access and Opportunity Committee Meeting" at <a href="https://www.massgaming.com">www.massgaming.com</a> and emailed to: <a href="massgaming.com">regs@sec.state.ma.us</a>, <a href="massgaming.com">massgaming.com</a> and <a href="massgaming.com">regs.</a>.

2/8/17 (date)

Jill Lacey Griffin

Director of Workforce, Supplier and Diversity Development Massachusetts Gaming Commission

**Date Posted to Website:** February 9, 2017 at 4:00 p.m.

\*\*\*\*



# MassGaming Access and Opportunity Committee Meeting Minutes January 10, 2017, 10:30 am – 12:30 pm

Springfield Technical Community College, 1 Armory Square, Springfield, MA 01105

#### **Call to Order/Introductions**

10:40 am

The meeting was called to order by MassGaming's Director of Workforce, Supplier and Diversity Development, Jill Griffin.

#### **Approval of the Minutes**

10:42 am

Minutes unanimously approved

#### **Reports:**

MGM Springfield 10:47 am

Presented by: Chelan Brown, Diversity Specialist: Construction & Operations

- Outreach to MBE, WBE and VBE Companies
  - Met with 7 companies, 4 WBE, 1 MBE, and 2 VBE
- Community Partners Network (CPN)
  - December 7, 2016: Met with MGM Springfield construction team
    - 10 Community Partners were in attendance
    - Reviewed the CPN launch announcement
    - Reported on new community organizations who have submitted CPN membership applications, or made inquiries about joining the CPN
    - Reviewed upcoming 2017 CPN training calendar
    - Reviewed upcoming union apprenticeship enrollment/application dates
    - Brainstormed on upcoming work of the CPN for 2017 & beyond
    - Reviewed advocacy items coming up in 2017, including the Responsible Employer Ordinance (REO) meetings/hearings
- Union Partnership & Outreach
  - Ongoing meetings and discussions to include: assistance with targeted diversity recruitment; assistance with upcoming union apprenticeship enrollment events; partnerships on upcoming outreach events
    - In January, MGM plans to begin 1:1 meetings with local trade union business managers and apprentice program directors
  - Sharing the MGM labor pool of eligible diverse union members looking for work as the unions ramp up on the MGM Springfield project and other local construction projects



- MGM Springfield Diversity & Public Relations Team to work with PVBT & Carpenters Union #108 to coordinate a Public Relations & Outreach campaign that will begin in the 1st quarter of 2017
- Union Referral System Update
  - Continued referrals and tracking of new diverse union applicants in their union application process
  - Capturing and tracking success stories and highlights:
    - 1 newly identified union member identified through outreach and added to the MGM Springfield available labor pool list and shared with Tishman Construction and MGM Springfield sub-contractors
- Other Diversity Work & Outreach/Events
  - December 5, 2016: MGM Springfield construction held an outreach session for food service equipment and miscellaneous metals subcontractors
  - December 12, 2016: MGM construction held outreach session for mill work and tile/stone/carpet subcontractors
  - December 14, 2016: MGM participated in greater Connecticut's annual
     Minority Construction Council meeting and provided a diversity presentation and Q/A session
    - Few in attendance are registered as a MBE/WBE; a couple specialize in construction
  - December 15, 2016: MGM attended a diversity meeting with the Urban League of Greater Hartford with discussions surrounding vocational opportunities and MGM's work with M/W/VBEs
  - o December 16, 2016: U.S. Small Business Administration
  - December 19, 2016: Girls in Trades conference & fair in western MA planning meeting
- Upcoming Outreach Events/Dates
  - Upcoming Diversity Outreach Work:
    - January, 2017: A Day in the Life of a Union Tradesperson networking event
    - January 19, 2017: MGM Springfield construction outreach session:
       Hardscape & Landscape contractors
    - January 31, 2017: MGM begins union construction office hours-Tuesdays and Fridays from 9:30 – 11:30
    - February, 2017: Community Partners Network meeting
    - February, 2017: MGM Springfield kicks off FF&E information session
- Diversity Success Stories



- MGM Springfield union construction worker January 2017 highlight: Stephanie Stevens, carpenter with Carpenters 108
- Union Construction Workforce: as of 12/31/2016

Women: 8.55% (Goal: 6.90%)
 Minority: 30.01% (Goal: 15.30%)
 Veteran: 8.88% (Goal: 8.00%)

Total Construction Workforce: as of 12/31/2016

Women: 10.07% (Goal: 6.90%)
 Minority: 24.70% (Goal: 15.30%)
 Veteran: 9.76% (Goal: 8.00%)

- Workforce 3 Month Look Ahead: workers will be out of the ground in December due
  - Work in Progress Water/Sewer/Gas/Electric Infrastructure
  - Work in Progress Garage Foundations
  - Work in Progress Underground MEP for Garage
  - Work in Progress Generator Switch Gear Area
  - Work in Progress Underground MEP Hotel Podium
  - Work in Progress Concrete Slab on Grade for Podium
  - Work in Progress Pre-cast Garage Elements
  - Work in Progress Garage Erection
  - o Work in Progress Steel Erection for Hotel Podium
  - Work in Progress Temp Heating
  - Work in Progress Interior Fitout of 95 State
  - Work in Progress Scaffolding
  - Work in Progress Spray Fireproofing
  - o Work in Progress Concrete Slab on Metal Deck
  - Work in Progress CEF Masonry
  - o Jan 2017 Garage Interior MEP, Sprinklers, Storm
  - o Jan 2017 95 State Street Interior Fit Out
  - o Feb 2017 Building Enclosure
  - o Feb 2017 MEP Distribution for Podium
  - Mar 2017 Interior Masonry
- Design & Construction Commitments: through12/31/2016

WBE: 17.0% (Goal: 10.0%)MBE: 7.8% (Goal: 5.0%)VBE: 5.8% (Goal: 2.0%)

Design & Consulting Commitments: through 12/31/2016

WBE: 13.9% (Goal: 10.0%)MBE: 11.6% (Goal: 5.0%)



o VBE: 4.5% (Goal: 2.0%)

Construction Commitments: Through 12/31/2016

WBE: 17.3% (Goal: 10.0%)MBE: 7.2% (Goal: 5.0%)VBE: 6.0% (Goal: 2.0%)

• Workforce Diversity Report (By Company & Union): MGM provided highlights by referring to the total Employee Count and M/W/B hours for Unions

 MGM recognized subcontractors did not turn in their workforce reports in December prior to the generation of the reports, but MGM continues to exceed in women, minority, and veteran workforce categories.

#### **Comments and Discussions**

12:25 pm

- Relating to MGM's meetings with subcontractors, a committee member wanted to know if unions will be invited into these meetings. MGM indicated the unions are currently not part of these meetings, but provided a brief highlight of the process which included Tishman holding monthly PLA meetings with the unions and MGM holding their own, separate 1:1 meetings with the unions.
- A committee member added upon the discussion relating to MGM's meetings with subcontractors and mentioned the benefits of inviting both subcontractors and unions in the same corrective action meetings- 1) immediate action with responses from all parties 2) eliminates additional meetings with parties not in attendance at the corrective action meetings.
- MGM informed the group of an outreach plan that will include, for example, radio and community newspaper ads to promote/communicate their construction office hours.
- Group discussion surrounded MGM's Workforce Diversity report and a committee member sited (3) companies showing zero hours for women project to date- AmQuip Crane Rental LLC., Marguerite Concrete, and William Roberts Electric Co., Inc.
- A committee member provided trend lines on the diversity reports presented by MGM. The committee member reiterated the data presented is the floor, not the ceiling.
- A committee member referred to the document of trend lines for MGM Springfield's
  Totals for Access and Opportunity Goals reiterating the data reflects project to date
  goals/cumulative data and do not reflect the monthly goals. The data also
  represents worker hours, not manager hours.

**Wynn Boston Harbor** 

11:55 am



- Design: M/W/VBE Participation Awarded contracts as of 12/31/2016
  - Over \$11.3 million, 20.9% of project design contracts have been awarded to M/W/VBEs
  - MBE: 8.8% (Goal: 7.9%)WBE: 4.9% (Goal: 10.0%)
    - Wynn recognizes work to be done in reaching goal
  - o VBE: 7.2% (Goal: 1.0%)
- Construction: M/W/VBE Participation Awarded contracts as of 12/31/2016
  - \$53.0 million, 12.9% of construction contracts have been awarded to M/W/VBEs
  - o Construction contracts in December included awards to three WBEs and one VBE
  - MBE: 5.6% (Goal: 5.0%)WBE: 4.1% (Goal: 5.4%)VBE: 5.7% (Goal: 1.0%)
- Construction Workforce Participation: (As of 12/31/2016)
  - 178 minorities, 39 females, and 31 veterans have performed construction work on the project
  - Minority: 24.0% (Goal: 15.3%)Women: 6.5% (Goal: 6.9%)Veteran: 5.5% (Goal: 3.0%)
- Design & Construction Outreach
  - Bi-weekly email communications sent to local Chambers of Commerce, diverse business group partners: Supplier Diversity Office, GNEMSDC, Mass Minority Contractors Association, Center for Women & Enterprise, and the Hispanic American Institute
  - Planning for Furniture, Fixtures, and Equipment (FF&E) outreach event January 12, 2017
  - o 12/16: Presentation to the Massachusetts Small Business Association
- Construction Workforce: Outreach
  - Ongoing outreach and work with community partners and Career Centers, including monthly reminders about upcoming Building Trades Apprentice Application Opportunities.
  - Continuing referrals for career seekers to apprenticeship programs and on-site sub-contractors
  - Launched regular communication to union walk-on applicants regarding upcoming on-site sub-contractors
  - o Girls in Trades planning for February 8th alumni event
  - 12/6: Update meeting with Chinatown community organizations



- 12/7: Update meeting with The Career Place that covers north shore communities
- o 12/14: Quarterly update with the Hispanic American Institute
- o 12/19: Planning meeting with Metro North Regional Employment Board
  - Metro North Regional Employment Board looking to implement a program similar to the Community Partners Network (CPN) in Everett and surrounding areas
  - o 12/29: Building Pathways information session at Everett City Hall
  - 2/8/17: Union apprenticeship representatives, contractors, and working tradeswomen event
- Construction Workforce: Projected Labor Schedule
  - Wynn's Project Manager provided highlights relevant to the stages of construction including mass excavation, pouring basement slab, and marine work in upcoming months
    - Large uptick will be expected in ironworkers and carpenters
  - o Wynn's Project Manager presented aerial views of project site
- Wynn Construction Workforce Diversity
  - Suffolk representative provided highlights from the Workforce Summary Report including top performers J. Derenzo Co., Liberty Construction Services, Moretrench, NewRoads Environmental, and S & F Concrete Contractors, Inc.

#### **Comments and Discussions**

11:14 am

- A community member inquired about the low hours per the number of workers sited for S & F Concrete Contractors, Inc. A Suffolk representative indicated the number of workers and number of hours represent startup hours where workers are not actually on the site- i.e. workers attending safety meetings or dropping off equipment.
- A committee member referred to PGTI's trend lines and noted (6) companies have had zero hours for women to date with direct attention to Dagle Electrical Construction Corporation. With regard to Dagle Electrical Construction Corporation, Wynn's Project Manager noted they will keep in mind the data presented in the trend lines with respect to future bids on electrical packages.
- A committee member inquired about Wynn's corrective action meetings. A Suffolk representative provided a brief summary surrounding the corrective action meetings which includes conversation(s) with individuals such as the company owners, contractors, and union representatives.
- Group discussion surrounded Wynn's construction workforce outreach events during
  which a committee member noted the recent events appeared to not have included the
  black community. A Suffolk representative responded by indicating fair, consistent



communication to all, including individuals recommended by the Black Economic Justice Institute, Inc., with mention to opportunities that are upcoming during the middle of February.

- Relative to the "Projected Labor Schedule", Wynn's Project Manager indicated there will be an uptick in the next couple months followed by a more gradual progression in April. A committee member added that changes in the construction schedule are common with an urban project site.
- Responding to a comment from a committee member regarding the lack of minority and women workforce numbers, a Suffolk representative emphasized to the group of their ongoing conversations with sub-contractors surrounding requirements and expectations.

**Meeting Adjourned** 

12:44 pm

#### **Attendees**



Jill Lacey Griffin **Bruce Stebbins** Joseph Truschelli Chelan Brown Mei-Ling Rodriguez Fiore Grassetti Nader Acevedo John David Perez Eddie Corbin Jennie Peterson Brian McPherson **Shelley Webster** Ny Mahasadeth Liz Skidmore Brian McPherson **Shelley Webster** Jennie Peterson Maureen Carney Lisa Clauson Jason Garand

Priscilla Flint-Banks Denise Jordan Jeffrey Hayden Weezy Waldstein Iliana Panameño Sarah Flint Michael Langone Keith Greenaway Mary Vogel Jeremiah Riordon

#### **List of Documents and Other Items Used**

- MGC Access and Opportunity Committee, Notice of Public Meeting and Agenda dated January 10, 2017
- December 13, 2016 MGC Access and Opportunity Committee Meeting Minutes
- Wynn Boston Harbor Access & Opportunity Committee Monthly Update November PowerPoint Presentation dated January 10, 2017
- Wynn Boston Harbor Construction Workforce Diversity Date Range: 9/2015 12/31/2016
- MGM Springfield Access and Opportunity Committee PowerPoint Presentation dated December 31, 2016
- MGM Springfield Workforce Diversity Report (By Company & Union) As of: December 31, 2016
- MGM Video Featuring Stephanie Stevens
- PGTI Trend lines Charts for Wynn Boston Harbor and MGM Springfield Diversity Goals as of 12/31/2016



ON THIS 14TH DAY OF FEBRUARY 2017, THE

#### MASSACHUSETTS GAMING COMMISSION

PROUDLY PRESENTS THIS CERTIFICATE OF APPRECIATION TO



# Mark Erlich



FOR YOUR ASSISTANCE TO THE COMMISSION AND STEADFAST COMMITMENT TO DIVERSITY AS A FOUNDING MEMBER OF THE MASSGAMING ACCESS AND OPPORTUNITY COMMITTEE.

Gayle Cameron, Commissioner

Stephen P. Crosby, Chairman

Bruce Stebbins, Commissioner

Lloyd Macdonald, Commissioner

Enrique Zuniga, Commissioner





Wynn Boston Harbor | February 14, 2017

# ACCESS & OPPORTUNITY COMMITTEE MONTHLY UPDATE JANUARY 2017

# **Participation Goals Review**

## **Consultant / Contractor Participation – Design Contracts:**

Minority Business Enterprise (MBE): 7.9%

Women Business Enterprise (WBE): 10%

Veteran Business Enterprise (VBE): 1%

## **Contractor Participation – Construction Contracts:**

Minority Business Enterprise (MBE): 5%

Women Business Enterprise (WBE): 5.4%

Veteran Business Enterprise (WBE): 1%

## **Workforce Participation – Construction (% of workforce hours):**

Minorities: 15.3%

Women: 6.9%

Veterans: 3%

Mynn RESORTS OF

# **Design: M/W/VBE Participation**

 As of January 31st, 20.8%, over \$11.3 million, of project design contracts have been awarded to M/W/VBEs.

	# Contract Awards	Goal	Awarded to Date	\$ Awarded to Date
MBE	12	7.9%	8.8%	\$4.7 M
WBE	11	10.0%	4.9%	\$2.7 M
VBE	4	1.0%	7.1%	\$3.9 M
TOTAL	27	18.9%	20.8%	\$11.3 M



# Design: M/W/VBE Participation, Contracts Awarded

MBE				Award		% of Awarded
(12)	Consultant / Contractor	Location	Scope	Amount (\$)	% Goal	Contracts
	Bryant Associates (Sub to AECOM)	Boston, MA	Surveying			
	Bukhari Design Studio	Las Vegas, NV	Interior Design			
	Crabtree McGrath (Sub to Jacobs)	Georgetown, MA	Food Service			
	C&C Consulting Engineers (Sub to AECOM)	Boston, MA	Surveying			
	DREAM Collaborative (Sub to Jacobs)	Boston, MA	Architecture			
	Eric Montelongo Irrigation Design	Orange, CA	Irrigation Design			
	Fernandez & Associates (Sub to Jacobs)	Byfield, MA	Fire Protection			
	Michael Hong Architects Inc.	Culver City, CA	Themed Architecture			
	Nobis Engineering (Sub to Bohler)	Concord, NH	Service Road Design			
	The Radio Frequency Network Company	Burbank, CA	Network Design			
	SAR Engineering (Sub to Jacobs)	Quincy, MA	MEP			
	Shen Milsom & Wilke (Sub to Jacobs)	New York, NY	Acoustics			
		TOTAL		\$4,773,007	7.9%	8.89
/BE (11	1)					
	Cleo Design	Las Vegas, NV	Interior Design			
	Comprehensive Environmental (Sub to AECO	l Marlborough, MA	Permitting, Environmental			
	Design Enterprise	Las Vegas, NV	Interior Design			
	Keville Enterprises (Sub to AECOM)	Boston, MA	Scheduling, Cost Estimating			
	Lumen Studio (Sub to AECOM)	Lowell, MA	Lighting Design			
	Pam Shadley Associates (Sub to Lifescapes)	Lexington, MA	Landscape Architecture			
	Pam Shadley Associates (Sub to AECOM)	Lexington, MA	Landscape Architecture			
	PEER Consultants (Sub to Bohler)	Burlington, MA	Construction Administration			
	Regina Villa Associates (Sub to AECOM)	Boston, MA	Public Relations / Outreach			
	Ryan Biggs Clark Davis	Clifton Park, NY	Indpendent Structural Review			
	Saam Architecture (Sub to Jacobs)	Boston, MA	Architecture			
		TOTAL		\$2,674,356	10.0%	4.99
BE (4)						
	JBA Consulting Engineers (Sub to Jacobs)	Las Vegas, NV	MEP, FP, Telecomm			
	JBA Consulting Engineers	Las Vegas, NV	Audio Visual			
	Eslick Design Associates	Tulsa, OK	Signage			
	Fort Hill Infrastructure (Sub to AECOM)	Boston, MA	Traffic Engineering			
		TOTAL		\$3,883,358	1.0%	7.19
	TOTAL DI	VERSE CONTRACTS		\$11,330,720	18.9%	20.89

5

# Design & Construction M/W/VBEs: Outreach

- Bi-weekly email communications sent to local Chambers of Commerce, Wynn / Suffolk sub-contractor and supplier database, and diverse business group partners: Supplier Diversity Office, GNEMSDC, Mass Minority Contractors Association, Center for Women & Enterprise, and the Hispanic American Institute.
- 1/12: Furniture, Fixtures, and Equipment Purchasing Meet & Greet with Local and Diverse Vendors.

"Thank you for hosting the Wynn Harbor Boston FF&E Purchasing Event. It was informative, inspiring, and exciting to be a participant."

- Visual Haiku











# Construction: M/W/VBE Participation

- As of January 31st, 14.2%, \$63.9 million, of construction contracts have been awarded to M/W/VBEs.
- Construction contracts in January included awards to three MBEs, eight WBEs, and four VBEs.
- Negotiations with additional M/W/VBE sub-contractors and suppliers are underway, following awards to prime tier sub-contractors.

	# Contract Awards	Goal	Awarded to Date	\$ Awarded to Date
MBE	26	5.0%	5.4%	\$24.2 M
WBE	53	5.4%	5.8%	\$26.1 M
VBE	19	1.0%	5.2%	\$23.4 M
TOTAL	83*	11.4%	14.2%*	\$63.9*

#### Total Qualified Construction Spend = \$450,061,439

<sup>\*</sup> M/W/VBE contract awards report includes awards made to businesses with more than one diverse classification (i.e., M/WBE). Totals reported deduct any double counting due to awards to businesses with more than one diverse classification.

# **Construction: MBE Participation, 26 Contracts Awarded**

			Award		% of Awarded
Sub-Contractor / Supplier	Location	Scope	Amount (\$)	% Goal	Contracts
Andella Iron Inc.	Chelsea, MA	RebarInstall			
All Time Service, Inc. (M/WBE)	Jamaica Plain, MA	Cleaning			
Adonai Water (M/WBE)	Randolph, MA	Water Supply			
Anvil Steel & Engineering (M/VBE)	Taunton, MA	Shear Stud Installation			
Anvil Steel & Engineering (M/VBE)	Taunton, MA	Rebar at main level			
Building Enclosure Associates	Charlestown, MA	Commissioning			
Carol's Light Supply (M/WBE)	Canton, MA	Electrical Materials & Equipment			
CDP Fastener Group	Brockton, MA	Ejector Pump Control Panel Supply			
Charter Contracting Company	Boston, MA	Remediation			
Charter Contracting Company	Boston, MA	Trucking			
Dependable Masonry Construction	North Reading, MA	Masonry			
Don Martin	Marshfield, MA	Paving			
Don Martin	Marshfield, MA	Paving			
D. Silva Trucking	Carver, MA	Trucking			
Edwards Group (M/WBE)	Mattapan, MA	Onsite Trucking/Soils Hauling			
E. G. Fisher Construction, Inc.	Worcester, MA	CIP Light RT Wall Concrete Work			
Fisher Contracting Corporation (M/WE	BE Worcester, MA	Living Shore Line Earthwork			
Independent Pipe Service	Houston, TX	Drill Casing Supply			
Independent Pipe Service	Houston, TX	Pipe Supplies			
M-O-N Landscaping	North Dartmouth, MA	Erosion Control			
Moor Metals Inc	Holliston, MA	Pipe, Piles, Tile & Rod			
Regis Steel	Fall River, MA	Rebar Cages			
Richard W. Reid Electrical	Billerica, MA	Electrical			
Titan Roofing (M/VBE)	Quincy, MA	Roofing			
US Inspection & Consulting	Phoenix, AZ	Materials Testing			
Wood & Wire Fence	Lincoln, RI	Temporary Fence			

TOTAL \$24,235,064 5.0% 5.4%



# **Construction: WBE Participation, 53 Contracts Awarded**

			Award		% of Awarde
Sub-Contractor / Supplier	Location	Scope	Amount (\$)	% Goal	Contracts
ABC Soils, Inc.	Sudbury, MA	Soil Testing			
Adonai Water (M/WBE)	Randolph, MA	Water Supply			
Albanese Brothers, Inc	Dracut, MA	Stone			
Albanese Brothers, Inc	Dracut, MA	Furnish stone & gravel			
Alliance Detective & Security	Everett, MA	Site Security			
Alliance Detective & Security	Everett, MA	Site Security			
All Time Service, Inc. (M/WBE)	Jamaica Plain, MA	Cleaning			
Back Bay Concrete	Wakefield, MA	Place and Finish Concrete Slab			
Brennan Consulting	Burlington, MA	Surveying			
BOSS Steel	Everett, MA	Steel Erection			
Boston Bridge & Steel	Methuen, MA	Catwalk Railing Fabrication			
Carol's Light Supply (M/WBE)	Canton, MA	Electrical Materials & Equipment			
Coghlin Electrical	Worcester, MA	Medium Voltage Electrical			
Consolidated Brick Supplies	Avon, MA	Masonry Accessories			
Charles George Trucking	Londonderry, NH	Trucking			
Dagle Electrical Construction	Woburn, MA	Electrical			
Delucca Fence Company	Methuen, MA	Fencing			
Delucca Fence Company	Methuen, MA	Fencing			
Edwards Group (M/WBE)	Mattapan, MA	Onsite Trucking/Soils Hauling			
abiano Oil Corp	Wrentham, MA	Fuel Supply			
abiano Oil Corp	Wrentham, MA	Fuel Supply			
abiano Oil Corp	Wrentham, MA	Fuel Supply			
isher Contracting Corporation (M/WBE		Living Shoreline Earthwork, Concrete			
Granite City Electrical	Quincy, MA	Electrical Supplies			
Granite City Electrical	Quincy, MA	Electrical Supplies			
Hat Creek Outfit	Rockland, MA	HVAC Supplies			
Heritage Construction	Watertown, MA	Supplies			
ackson Glass	Roslindale, MA	Curtain Wall Installation			
IMD Building Products	New York, NY	Pipe supplies			
Rego Trucking	Taunton, MA	Trucking			
Keville Enterprises	Boston, MA	Construction Inspections			
ub-O-Line Industrial Oil	Somerville, MA	Lube & Fuel Supplier			
Melo's Rodbusters	South Dartmouth, MA	Reinforcing Steel Supply			
Pest End Inc	Methuen, MA	Pest Control			
O J Spillane	Everett, MA	Waterproofing			
O J Spillane	Everett, MA	Waterproofing			
Ramco	West Bridgewater, MA	Stakes, Hay Bales, Fence			
Rebars & Mesh	Haverhill, MA	Rebar Supply			
Rebars & Mesh	Haverhill, MA	Rebar Supply			
Rebars & Mesh	Haverhill, MA	Rebar Supply			
Rebars & Mesh	Haverhill, MA	Rebar at Lower Garage			
Southcoast Supplies	Fairhaven, MA	CMU, Mortar, and Grout			
Stadium Fuel	Peabody, MA	Fuel			
Taibi Equipment	Wakefield, MA	Equipment Rental			
Taycam LLC	Plymouth, MA	Equipment Rental			
Thompson Company	E. Weymouth, MA	Doors			
Tools Unlimited	Stoughton, MA	Small tools supply			
Jrban Insulation	Salisbury, MA	Furnish, Install Pipe Insulation			
/illanova Construction	Roslindale, MA	Supplier			
Welch Associates Land Surveyors	West Bridgewater, MA	Layouts, As-built Surveys			
Welch Associates Land Surveyors Wang Commissioning	West Bridgewater, MA West Roxbury, MA	Layouts, As-built Surveys Building Commissioning			
Wang Commissioning William G. Moore	Freehold, NJ	Timber Piles Supply			

12

# **Construction: VBE Participation, 19 Contracts Awarded**

				Award		% of Awarded
Sub-Contractor / Supplier	Location	Scope		Amount (\$)	% Goal	Contracts
Anvil Steel Engineering (M/VBE)	Taunton, MA	Shear Stud Installation				
Anvil Steel & Engineering (M/VBE)	Taunton, MA	Rebarat main level				
Arrow Security	Springfield, MA	Site Security				
Broco Oil	North Reading, MA	Fuel Supply				
Broco Oil	North Reading, MA	Fuel Supply				
Broco Oil	North Reading, MA	Fuel Supply				
Broco Oil	North Reading, MA	Fuel Supply				
Broco Oil	North Reading, MA	Fuel Supply				
Broco Oil	North Reading, MA	Fuel Supply				
Cobiax	Dedham, MA	Stud Rail Supply				
Eastern Exterior Wall	Allentown, PA	Pre-Engineered Walls				
Frisoli Electric	Holbrook, MA	Grounding Materials Supply				
Homeland Mechanical	Quincy, MA	Furnish, Install Trench Drains				
J Rams	East Wareham, MA	Sign Installation				
Recon Outfitters	Sturbridge, MA	Water/slurry tanks				
Sourcing Solutions	Tigard, OR	Crane Mat Supplier				
Swag Tools	Waltham, MA	Miscellaneous Supplies				
Titan Roofing (M/VBE)	Quincy, MA	Roofing				
Thompson & Lichtner, Inc.	Canton, MA	Materials Testing				
			TOTAL	\$23,412,847	1.0%	5.2%

Mynn RESORTS OF

# **Construction: Workforce Participation**

- As of January 31st, 259,096 hours of work had been completed on the project site by 939 workers.
- 218 minorities, 51 females, and 39 veterans have performed construction work on the project.

	# Workers*	# Diverse Workforce Hours*	Goal	% Diverse Workforce Hours to Date
Minority	218	64,381.8	15.3%	24.8%
Female	51	17,082.5	6.9%	6.6%
Veteran	39	14,705.0	3.0%	5.7%



### **Construction Workforce: Outreach**

- Ongoing outreach and work with community partners and Career Centers, including monthly reminders about upcoming Building Trades Apprentice Application Opportunities. Continuing referrals for career seekers to apprenticeship programs and on-site sub-contractors.
- On-site sub-contractors notifications sent to all union walk-on applicants.
- Girls in Trades planning for February 8<sup>th</sup> Alumni Event and second annual Conference and Career Day in March.
- 1/9: Update meeting with Metro-North Regional Employment Board.
- 1/20: Workforce meeting with IBEW.
- 1/25: Massachusetts Girls in Trades Board Meeting.



# YOU ARE INVITED

TO EXPLORE A HIGH WAGE, HIGH SKILL CAREER IN UNION CONSTRUCTION





# The Building Trades are ACTIVELY SEEKING women with YOUR background as a graduate of a Career and Technical Education (Vocational)



#### Meet with Union Apprenticeship Representatives, Contractors, and working Tradeswomen

Wednesday, February 8th I 2:00 pm – 4:00 pm Wynn Boston Harbor Construction Office 3 Charlton Street, Everett, MA

Free Admission | Free Parking | Light Refreshments Served

Space is limited, RSVP by January 30th at https://www.surveymonkey.com/r/R6JNLN8 or 617-517-4582 or compliance@suffolk.com

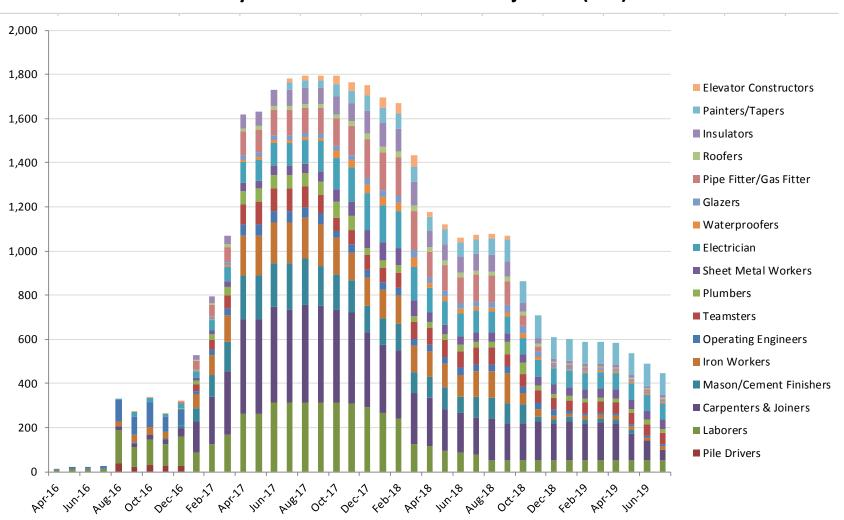
Sponsored by Wynn Boston Harbor | Suffolk Construction






# Construction Workforce: Projected Labor Schedule

#### Wynn Boston Harbor Labor Projection (FTE)









BOSTON HARBOR

		JANUARY 2017									
			MINORITY	- Goal: 15.3	%	FEMALE - (	Goal: 6.9%		VETERAN -	Goal: 3.0%	
LOCAL TRADE UNION	Total Hours	Total # Workers	# Workers	Hours	%	# Workers	Hours	%	# Workers	Hours	%
Asbestos Workers Local 6	0.0	0	0	0.0	0.0%	0	0.0	0.0%	0	0.0	0.0%
Boilermakers Local 29	55.0	3	0	0.0	0.0%	0	0.0	0.0%	0	0.0	0.0%
Bricklayers Local 3 Eastern Mass.	251.0	6	2	126.0	50.2%	0	0.0	0.0%	0	0.0	0.0%
Carpenters Local 107	100.0	1	0	0.0	0.0%	0	0.0	0.0%	0	0.0	0.0%
Carpenters Local 111	0.0	0	0	0.0	0.0%	0	0.0	0.0%	0	0.0	0.0%
Carpenters Local 1305	16.0	1	0	0.0	0.0%	0	0.0	0.0%	0	0.0	0.0%
Carpenters Local 218	1,445.0	18	5	444.0	30.7%	1	105.0	7.3%	1	69.0	4.8%
Carpenters Local 26	64.0	1	0	0.0	0.0%	0	0.0	0.0%	0	0.0	0.0%
Carpenters Local 275	162.0	3	0	0.0	0.0%	0	0.0	0.0%	0	0.0	0.0%
Carpenters Local 33	906.0	13	3	185.0	20.4%	1	151.0	16.7%	3	245.0	27.0%
Carpenters Local 40	187.0	2	0	0.0	0.0%	0	0.0	0.0%	0	0.0	0.0%
Carpenters Local 424	0.0	0	0	0.0	0.0%	0	0.0	0.0%	0	0.0	0.0%
Carpenters Local 475	65.0	1	0	0.0	0.0%	0	0.0	0.0%	0	0.0	0.0%
Carpenters Local 535	0.0	0	0	0.0	0.0%	0	0.0	0.0%	0	0.0	0.0%
Carpenters Local 624	91.5	1	1	91.5	100.0%	0	0.0	0.0%	0	0.0	0.0%
Carpenters Local 67	56.0	2	1	8.0	14.3%	0	0.0	0.0%	0	0.0	0.0%
Electricians Local 103 I.B.E.W.	1,877.0	20	5	539.5	28.7%	0	0.0	0.0%	0	0.0	0.0%
Electricians Local 104 I.B.E.W (Utilities)	0.0	0	0	0.0	0.0%	0	0.0	0.0%	0	0.0	0.0%
Elevator Constructors Local 4	0.0	0	0	0.0	0.0%	0	0.0	0.0%	0	0.0	0.0%
Floorcoverers Local 2168	0.0	0	0	0.0	0.0%	0	0.0	0.0%	0	0.0	0.0%
Iron Workers Local 7	4,749.0	64	16	1,590.0	33.5%	4	224.0	4.7%	3	385.0	8.1%
Laborers Local 133	136.0		0			0	0.0	0.0%	0	0.0	0.0%
Laborers Local 138	34.5	2	1	26.5		0	0.0	0.0%	0	0.0	0.0%
Laborers Local 14	0.0	0	0	0.0		0	0.0	0.0%	0	0.0	0.0%
Laborers Local 1421 (Wreckers)	939.0	14	14	939.0	100.0%	3	172.0	18.3%	0	0.0	0.0%
Laborers Local 146	0.0	0	0	0.0	0.0%	0	0.0	0.0%	0	0.0	0.0%
Laborers Local 151	785.0	9	2	221.0	28.2%	1	155.0	19.7%	0	0.0	0.0%
Laborers Local 175	307.0	5	1	193.0	62.9%	0	0.0	0.0%	0	0.0	0.0%
Laborers Local 22	6,606.0	66	27	2,569.0	38.9%	7	863.0	13.1%	0	0.0	0.0%
Laborers Local 223	675.0	7	4	404.5		0	0.0	0.0%	0	0.0	0.0%
Laborers Local 230	0.0	0	0	0.0	0.0%	0	0.0	0.0%	0	0.0	0.0%
Laborers Local 243	328.5	3	0	0.0	0.0%	0	0.0	0.0%	0	0.0	0.0%
Laborers Local 271	24.5	2	0	0.0	0.0%	0	0.0	0.0%	0	0.0	0.0%
Laborers Local 385	26.0	1	0	0.0	0.0%	0	0.0	0.0%	0	0.0	0.0%
Laborers Local 39	0.0	0	0	0.0		0	0.0	0.0%	0	0.0	0.0%
Laborers Local 429	88.5	1	0	0.0	0.0%	0	0.0	0.0%	0	0.0	0.0%
Laborers Local 455	0.0	0	0	0.0	0.0%	0	0.0	0.0%	0	0.0	0.0%
Laborers Local 473	0.0	0	0	0.0		0			0	0.0	0.0%
Laborers Local 547	0.0	0	0	0.0	0.0%	0	0.0	0.0%	0	0.0	0.0%
Laborers Local 560	32.0	2	1	16.0	50.0%	0	0.0	0.0%	0	0.0	0.0%
Laborers Local 596	0.0		0			0	0.0	0.0%	0	0.0	0.0%
Laborers Local 609	611.0	11	5	401.0	65.6%	0	0.0	0.0%	1	30.0	4.9%
Laborers Local 610	316.5		0			0			0	0.0	
Laborers Local 611	0.0		0	0.0		0	0.0	0.0%	0	0.0	0.0%
Laborers Local 665	0.0		0			0			0	+ +	
Laborers Local 675	0.0		0			0					
Laborers Local 721	179.5		0			0					
Laborers Local 876	174.0		1	174.0		0	0.0		0		
Laborers Local 88 (Tunnel Workers)	1,390.5		3			0				<del>                                     </del>	
Laborers Local 999	0.0		0			0					
Operating Engineers Local 4	11,999.0		13			6				<del>                                     </del>	10.3%
Painters & Allied Trades D.C. #35	0.0					0	0.0				
	5.0	ı	· ·	1 0.0	0.070		5.0	1 3.570	ı	1 0.0	2.070

					IECT TO DATE					
		MINORITY -	Goal: 15.39	%	FEMALE - 0	Goal: 6.9%		VETERAN -	Goal: 3.0%	
Total Hours	Total # Workers	# Workers	Hours	%	# Workers	Hours	%	# Workers	Hours	%
0.0	0	0	0.0	0.0%	0	0.0	0.0%	0	0.0	0.0%
184.0	5	0	0.0	0.0%	0	0.0		0	0.0	0.0%
436.0	6	2	144.0	33.0%	0	0.0		0	0.0	0.0%
411.0	1	0	0.0	0.0%	0	0.0		0	0.0	0.0%
0.0	0	0	0.0	0.0%	0	0.0		0	0.0	0.0%
204.0	3	0	0.0	0.0%	0			0	0.0	0.0%
6,470.5	27	10	2,267.0	35.0%	3	648.0		2	758.0	11.7%
566.0	2	0	0.0	0.0%	0	0.0		0	0.0	0.0%
876.5	3	0	0.0	0.0%	0			0	0.0	0.0%
4,434.0	21	4	690.0	15.6%	1	241.0		3	741.0	16.7%
344.0	2	0	0.0	0.0%	0			0	0.0	0.0%
0.0	0	0	0.0	0.0%	0	0.0		0	0.0	0.0%
804.0	1	0	0.0	0.0%	0	0.0		0	0.0	0.0%
8.0	1	0	0.0	0.0%	0			0	0.0	0.0%
536.5	1	1	536.5	100.0%	0	0.0		0	0.0	0.0%
448.0	7	4	354.0	79.0%	0	0.0		0	0.0	0.0%
8,890.5	64	10	1,796.0	20.2%	0	0.0		0	0.0	0.0%
688.0	9	1	116.0	16.9%	0	0.0		0	0.0	0.0%
1,976.3	5	1	577.3	29.2%	0			1	569.5	28.8%
0.0	0	0	0.0	0.0%	0	0.0		0	0.0	0.0%
12,744.5	91	23	4,062.5	31.9%	7	837.0		3	520.0	4.1%
393.5	3	1	37.0	9.4%	0	0.0		0	0.0	0.0%
182.0	6	2	75.5	41.5%	0	0.0		0	0.0	0.0%
0.0	0	0	0.0	0.0%	0			0	0.0	0.0%
5,452.5	24	23	5,405.5	99.1%	4	1,226.0		0	0.0	0.0%
0.0	0 26	0	0.0	0.0%	0	0.0		0	0.0 0.0	0.0%
6,459.0	11	5 2	1,736.5	26.9% 63.2%	0	,			0.0	0.0%
570.0		60	360.5 21,243.0	39.0%	18			<u> </u>	1,740.5	0.0%
54,419.0	191 17		1,381.0	37.9%	0			0	0.0	3.2% 0.0%
3,639.0 0.0	0	6 0	0.0	0.0%	0	0.0		0	0.0	0.0%
1,339.5	4	0	0.0	0.0%	0			0	0.0	0.0%
	6	2	597.0	40.6%	0	0.0		0	0.0	0.0%
1,470.5 1,981.5	8	3	88.0	40.0%	0			0	0.0	0.0%
0.0	0	0	0.0	0.0%	0	0.0		0	0.0	0.0%
914.0	1	0	0.0	0.0%	0	0.0		0	0.0	0.0%
0.0	0	0	0.0	0.0%	0			0	0.0	0.0%
162.5	1	0	0.0	0.0%	0	0.0		0	0.0	0.0%
0.0	0	0	0.0	0.0%	0	0.0		0	0.0	0.0%
1,897.0	7	4	1,637.5	86.3%	0			0	0.0	0.0%
0.0	0	0	0.0	0.0%	0	0.0		0	0.0	0.0%
1,482.0	15	5	589.5	39.8%	0			2	214.0	14.4%
1,213.0	8	3	91.0	7.5%	0	0.0		0	0.0	0.0%
0.0	0	0	0.0	0.0%	0	0.0		0	0.0	0.0%
0.0	0	0	0.0	0.0%	0			0	0.0	0.0%
0.0	0	0	0.0	0.0%	0	0.0		0	0.0	0.0%
1,689.5	4	2	58.0	3.4%	0			0	0.0	0.0%
1,645.0		1	1,537.0	93.4%	0	0.0		0	0.0	0.0%
10,714.0	28	3	807.5	7.5%	1	44.0		0	0.0	0.0%
0.0	0	0	0.0	0.0%	0			0	0.0	0.0%
99,466.8	205	31	15,055.5	15.1%	8	3,869.0		12	6,479.5	6.5%
JJ, <del>+</del> UU.0	0	31	0.0	0.0%	0			12	0.0	0.0%

						JANUARY 20	17					
			MINORITY -	Goal: 15.3	%	FEMALE - (	FEMALE - Goal: 6.9%			VETERAN - Goal: 3.0%		
LOCAL TRADE UNION	Total Hours	Total # Workers	# Workers	Hours	%	# Workers	Hours	%	# Workers	Hours	%	
Piledrivers Local 56	1,784.0	23	1	132.0	7.4%	1	79.0	4.4%	4	359.0	20.1%	
Pipe Fitters Local 537	18.0	2	0	0.0	0.0%	0	0.0	0.0%	0	0.0	0.0%	
Plasterers & Cement Masons Local 534	335.5	17	1	10.5	3.1%	0	0.0	0.0%	1	35.5	10.6%	
Plumbers & Gasfitters Local 12	412.0	4	1	156.0	37.9%	0	0.0	0.0%	1	124.0	30.1%	
Roofers & Slaters Local 33	0.0	0	0	0.0	0.0%	0	0.0	0.0%	0	0.0	0.0%	
Sheet Metal Workers Local 17	0.0	0	0	0.0	0.0%	0	0.0	0.0%	0	0.0	0.0%	
Shop and Mill Cabinet Local 51	0.0	0	0	0.0	0.0%	0	0.0	0.0%	0	0.0	0.0%	
Sprinkler Fitters Local 550	0.0	0	0	0.0	0.0%	0	0.0	0.0%	0	0.0	0.0%	
Teamsters Local 25	0.0	0	0	0.0	0.0%	0	0.0	0.0%	0	0.0	0.0%	
Woodframe Local 723	0.0	0	0	0.0	0.0%	0	0.0	0.0%	0	0.0	0.0%	
TOTAL	37,226.5	414	108	10,055.5	27.0%	24	2,568.0	6.9%	22	2,484.0	6.7%	

	PROJECT TO DATE												
		MINORITY -	Goal: 15.39	%	FEMALE - 0	FEMALE - Goal: 6.9%			VETERAN - Goal: 3.0%				
Total Hours	Total # Workers	# Workers	Hours	%	# Workers	Hours	%	# Workers	Hours	%			
22,489.5	75	6	2,895.0	12.9%	7	1,767.0	7.9%	9	3,452.5	15.4%			
50.0	3	0	0.0	0.0%	0	0.0	0.0%	0	0.0	0.0%			
743.5	32	2	37.5	5.0%	0	0.0	0.0%	1	64.0	8.6%			
693.0	8	1	206.0	29.7%	0	0.0	0.0%	1	166.0	24.0%			
0.0	0	0	0.0	0.0%	0	0.0	0.0%	0	0.0	0.0%			
0.0	0	0	0.0	0.0%	0	0.0	0.0%	0	0.0	0.0%			
0.0	0	0	0.0	0.0%	0	0.0	0.0%	0	0.0	0.0%			
0.0	0	0	0.0	0.0%	0	0.0	0.0%	0	0.0	0.0%			
0.0	0	0	0.0	0.0%	0	0.0	0.0%	0	0.0	0.0%			
8.0	1	0	0.0	0.0%	0	0.0	0.0%	0	0.0	0.0%			
259,096.0	939	218	64,381.8	24.8%	51	17,082.5	6.6%	39	14,705.0	5.7%			

#### SUMMARY PERFORMANCE: PROJECT TO DATE

	# Workers	Hours	Goal	Project to Date
Minority	218	64,381.8	15.3%	24.8%
Female	51	17,082.5	6.9%	6.6%
Veteran	39	14,705.0	3.0%	5.7%

					JAN	UARY 2017					
		MINORITY - Goal: 15.3% FEMALE - Goal: 6.9%								Goal: 3.0%	
CONTRACTOR	Total Hours	Total # Workers	# Workers	Hours	%	# Workers	Hours	%	# Workers	Hours	%
AmQuip Crane Rental, LLC	0.0	0	0	0.0	0.0%	0	0.0	0.0%	0	0.0	0.0%
Andella Iron Inc.	0.0	0	0	0.0	0.0%	0	0.0	0.0%	0	0.0	0.0%
Back Bay Concrete Corp.	240.5	15	2	33.0	13.7%	0	0.0	0.0%	0	0.0	0.0%
BOSS Steel Inc.	0.0	0	0	0.0	0.0%	0	0.0	0.0%	0	0.0	0.0%
Cashman Dredging & Marine Contracting	0.0	0	0	0.0	0.0%	0	0.0	0.0%	0	0.0	0.0%
Cavalieri Construction Company, Inc.	0.0	0	0	0.0	0.0%	0	0.0	0.0%	0	0.0	0.0%
Coastal Marine Construction	0.0	0	0	0.0	0.0%	0	0.0	0.0%	0	0.0	0.0%
Construction Drilling, Inc.	0.0	0	0	0.0	0.0%	0	0.0	0.0%	0	0.0	0.0%
Dagle Electrical Construction Corporation	0.0	0	0	0.0	0.0%	0	0.0	0.0%	0	0.0	0.0%
Daniel Marr and Son Co.	270.0	7	0	0.0	0.0%	0	0.0	0.0%	0	0.0	0.0%
DeLucca Fence Company	0.0	0	0	0.0	0.0%	0	0.0	0.0%	0	0.0	0.0%
Dependable Masonry Construction Co.	258.0	6	2	126.0	48.8%	0	0.0	0.0%	0	0.0	0.0%
Don Martin Corporation	0.0	0	0	0.0	0.0%	0	0.0	0.0%	0	0.0	0.0%
D's Welding	28.0	3	0	0.0	0.0%	0	0.0	0.0%	0	0.0	0.0%
E.H. Marchant Co. Inc.	0.0	0	0	0.0	0.0%	0	0.0	0.0%	0	0.0	0.0%
Easton Concrete Cutting & Drilling LLC	20.0	2	0	0.0	0.0%	0	0.0	0.0%	0	0.0	0.0%
Fischbach & Moore Electric Group, LLC	34.0	2	0	0.0	0.0%	0	0.0	0.0%	0	0.0	0.0%
Geologic Earth Exploration, Inc.	0.0	0	0	0.0	0.0%	0	0.0	0.0%	0	0.0	0.0%
Hayward Baker Inc.	2,037.0	20	1	185.0	9.1%	1	185.0	9.1%	1	92.5	4.5%
Hub Foundation Co., Inc.	2,372.0	22	3	301.5	12.7%	1	144.0	6.1%	1	57.0	2.4%
J Rams Inc	0.0	0	0	0.0	0.0%	0	0.0	0.0%	0	0.0	0.0%
J. Derenzo Co.	10,517.0	58	13	2,285.0	21.7%	4	662.0	6.3%	5	829.5	7.9%
J.C. Higgins Corp	430.0	6	1	156.0	36.3%	0	0.0	0.0%	1	124.0	28.8%
J.F. White Contracting Company, Inc	1,730.5	16	3	291.5	16.8%	2	303.0	17.5%	2	224.5	13.0%
JR Vinagro Corp.	370.0	4	4	370.0	100.0%	0	0.0	0.0%	0	0.0	0.0%
K&H Electrical Systems, Inc.	1,043.0	8	3	415.5	39.8%	0	0.0	0.0%	0	0.0	0.0%
Liberty Construction Services	4,858.5	63	20	1,475.5	30.4%	4	375.5	7.7%	3	185.0	3.8%
Liberty Equipment and Supply	1,118.5	6	2	310.0	27.7%	1	90.0	8.0%	1	221.0	19.8%
Lockwood Remediation	0.0	0	0	0.0	0.0%	0	0.0	0.0%	0	0.0	0.0%
Lund Rebar Services, Inc.	4,296.0	48	14	1,558.0	36.3%	4	224.0	5.2%	3	385.0	9.0%
Mass Bay Electrical Corp.	376.0	4	0	0.0	0.0%	0	0.0	0.0%	0	0.0	0.0%
McPhee Electric Ltd.	424.0	6	2	124.0	29.2%	0	0.0	0.0%	0	0.0	0.0%
Midnight Iron Construction Management Inc.	0.0	0	0	0.0	0.0%	0	0.0	0.0%	0	0.0	0.0%
MON Landscaping Inc.	0.0	0	0	0.0	0.0%	0	0.0	0.0%	0	0.0	0.0%
Moretrench	1,023.5	15	5	209.5	20.5%	1	79.0	7.7%	2	171.0	16.7%
MTK Construction Services, Inc.	0.0	0	0	0.0	0.0%	0	0.0	0.0%	0	0.0	0.0%
NewRoads Environmental	939.0	14	14	939.0	100.0%	3	172.0	18.3%	0	0.0	0.0%
NorthStar Contracting Group, Inc	0.0	0	0	0.0	0.0%	0	0.0	0.0%	0	0.0	0.0%
P.J. Spillane Company, Inc.	128.5	7	2	12.5	9.7%	0	0.0	0.0%	0	0.0	0.0%
R.J. Cobb LTD	0.0	0	0	0.0	0.0%	0	0.0	0.0%	0	0.0	0.0%
Rapid Flow Inc.	185.0	1	0	0.0	0.0%	0	0.0	0.0%	0	0.0	0.0%
Regis Steel Corporation	155.0	6	2	32.0	20.6%	0	0.0	0.0%	0	0.0	0.0%
Richard W. Reid Electric Company Inc.	0.0	0	0	0.0	0.0%	0	0.0	0.0%	0	0.0	0.0%
S&A Cranes LLC	0.0	0	0	0.0	0.0%	0	0.0	0.0%	0	0.0	0.0%
S&F Concrete Contractors, Inc.	3,500.5	61	13	1,082.0	30.9%	2	256.0	7.3%	3	194.5	5.6%
Silverback Construction Inc.	0.0	0	0	0.0	0.0%	0	0.0	0.0%	0	0.0	0.0%

				PRO.	IECT TO DATE					
MINORITY - Goal: 15.3% FEMALE - Goal: 6.9% VETERAN - Goal: 3.09										
Total Hours	Total # Workers	# Workers	Hours	%	# Workers	Hours	%	# Workers	Hours	%
9.0	1	0	0.0	0.0%	0	0.0	0.0%	0	0.0	0.0%
557.0	4	3	503.0	90.3%	0	0.0	0.0%	0	0.0	0.0%
312.5	17	2	49.0	15.7%	0	0.0	0.0%	0	0.0	0.0%
0.0	0	0	0.0	0.0%	0	0.0	0.0%	0	0.0	0.0%
200.0	2	0	0.0	0.0%	0	0.0	0.0%	0	0.0	0.0%
2,102.5	21	5	1,326.0	63.1%	0	0.0	0.0%	1	462.5	22.0%
2,223.5	15	0	0.0	0.0%	1	84.0	3.8%	1	116.5	5.29
499.5	4	1	8.0	1.6%	0	0.0	0.0%	0	0.0	0.09
3,401.0	26	3	462.0	13.6%	0	0.0	0.0%	0	0.0	0.09
270.0	7	0	0.0	0.0%	0	0.0	0.0%	0	0.0	0.09
475.5	28	6	115.0	24.2%	1	16.0	3.4%	1	24.0	5.0%
617.5	6	2	144.0	23.3%	0	0.0	0.0%	0	0.0	0.09
476.5	18	7	191.0	40.1%	0	0.0	0.0%		12.0	2.5%
68.0	5	0	0.0	0.0%	0	0.0	0.0%		0.0	0.09
19.0	1	0	0.0	0.0%	0	0.0	0.0%	0	0.0	0.0%
518.0	11	1	27.0	5.2%	0	0.0	0.0%	0	0.0	0.09
768.0	6	0	0.0	0.0%	0	0.0	0.0%	0	0.0	0.09
72.5	2	0	0.0	0.0%	0		0.0%	0		0.09
8,115.0	40	4	1,312.0	16.2%	2	250.0	3.1%	1	365.5	4.5%
2,505.5	22	3	301.5	12.0%	1	144.0	5.7%	1	57.0	2.3%
17.0	2	0	0.0	0.0%	0	0.0	0.0%	1	8.0	47.1%
66,132.0	84	13	13,206.5	20.0%	7	3,800.0	5.7%	7	4,287.5	6.5%
724.0	10	1	206.0	28.5%	0	0.0	0.0%	1	166.0	22.9%
5,286.5	21	3	586.0	11.1%	2	1,038.0	19.6%	2	250.5	4.79
820.0	10	4	724.0	88.3%	0	0.0	0.0%	0	0.0	0.09
3,128.5	12	3	,	35.6%	0		0.0%	0		0.09
28,030.0	103	29	7,869.5	28.1%	7	2,754.5	9.8%	4	1,432.0	5.19
2,876.0	7	2	940.0	32.7%	1	90.0	3.1%	1	576.0	20.09
32.0	1						0.0%			0.09
5,534.0	50		2,144.0				4.0%		520.0	9.4%
745.0	12						0.0%			0.09
842.0	6			24.3%		0.0	0.0%			0.09
32.0	1	0					0.0%			0.09
96.0	7			0.0%	0		0.0%			0.09
18,004.5	35		-	31.7%			1.7%			5.8%
287.0	10			97.2%			0.0%			0.09
5,557.5	27	26	· ·	99.2%		1,226.0	22.1%			0.09
37.0	2	1					0.0%			0.09
327.0	9			19.3%	0		0.0%	0		0.09
48.0	2						0.0%			0.09
691.0	1	0		0.0%			0.0%			0.09
6,283.5	24	6	,	22.5%			9.8%			0.09
34.0	3			47.1%			0.0%			0.09
9.0	1	0		0.0%	0		0.0%	0		0.0%
5,693.0	90		-	30.7%		346.0	6.1%			6.0%
416.0	18	1	27.0	6.5%	0	0.0	0.0%	0	0.0	0.0%

	JANUARY 2017										
		MINORITY - Goal: 15.3%				FEMALE - Goal: 6.9%			VETERAN - Goal: 3.0%		
CONTRACTOR	Total Hours	Total # Workers	# Workers	Hours	%	# Workers	Hours	%	# Workers	Hours	%
The Railroad Associates Corporation	0.0	0	0	0.0	0.0%	0	0.0	0.0%	0	0.0	0.0%
The Welch Corporation	0.0	0	0	0.0	0.0%	0	0.0	0.0%	0	0.0	0.0%
TREVIICOS CORPORATION	402.0	4	1	77.5	19.3%	1	77.5	19.3%	0	0.0	0.0%
UTEC Constructors LLC	0.0	0	0	0.0	0.0%	0	0.0	0.0%	0	0.0	0.0%
Vynorius Piledriving Inc.	120.0	3	0	0.0	0.0%	0	0.0	0.0%	0	0.0	0.0%
WES Construction Corp	350.0	7	1	72.0	20.6%	0	0.0	0.0%	0	0.0	0.0%
Wood & Wire Fence Co. Inc	0.0	0	0	0.0	0.0%	0	0.0	0.0%	0	0.0	0.0%
TOTAL	37,226.5	414	108	10,055.5	27.0%	24	2,568.0	6.9%	22	2,484.0	6.7%

PROJECT TO DATE											
		MINORITY -	Goal: 15.39	%	FEMALE - Goal: 6.9%			VETERAN - Goal: 3.0%			
Total Hours	Total # Workers	# Workers	Hours	%	# Workers	Hours	%	# Workers	Hours	%	
65.5	1	0	0.0	0.0%	0	0.0	0.0%	0	0.0	0.0%	
11,582.5	21	2	1,308.0	11.3%	3	1,057.0	9.1%	2	1,225.0	10.6%	
58,738.0	85	22	15,269.5	26.0%	7	4,090.5	7.0%	3	2,630.0	4.5%	
688.0	9	1	116.0	16.9%	0	0.0	0.0%	0	0.0	0.0%	
10,734.5	23	2	1,367.8	12.7%	2	649.5	6.1%	3	1,193.5	11.1%	
2,386.5	14	1	96.0	4.0%	1	398.0	16.7%	0	0.0	0.0%	
8.0	2	1	4.0	50.0%	0	0.0	0.0%	0	0.0	0.0%	
259,096.0	939	218	64,381.8	24.8%	51	17,082.5	6.6%	39	14,705.0	5.7%	

#### SUMMARY PERFORMANCE: PROJECT TO DATE

	# Workers	Hours	Goal	Project to Date
Minority	218	64,381.8	15.3%	24.8%
Female	51	17,082.5	6.9%	6.6%
Veteran	39	14,705.0	3.0%	5.7%

# **Access and Opportunity Committee February 14, 2017**



# Agenda

- 1. Outreach Update
- 2. Construction Workforce
- 3. Design Commitments
- 4. Construction Commitments



# Outreach Update



## **OUTREACH UPDATE**

- 1. Outreach to MBE, WBE & VBE Companies
- 2. Community Partners Network
- 3. Union Partnership & Outreach
- 4. Other Diversity Outreach Work
- 5. Upcoming Events



# **OUTREACH TO MBE, WBE & VBE COMPANIES**

#### **Construction:**

Ref	Company	Location	Diversity Status
1	Bessette Hardscapes <sup>(1)</sup>	Feeding Hills, MA	VBE
2	EDI Landscape	Hartford, CT	WBE
3	United Stone & Site (1)	Canton, MA	WBE

#### **Supplier:**

Ref	Company	Location	Diversity Status
5	Beacon Light & Supply	Hartford, CT	WBE
6	Genest Concrete	Biddeford, ME	VBE

#### **Design/Consulting:**

Ref	Company	Location	Diversity Status
7	212H Graphic Design	New York, NY	WBE
8	Maryann Thompson Architects	Cambridge, MA	WBE
9	RES Associates, Inc.	Watertown, MA	MBE

#### Notes:

<sup>(1)</sup> Bessette Hardscapes and United Stone & Site are also Suppliers.



Ref	Organization	Location
1	A.W.A.K.E. Inc.	Springfield, MA
2	Betterman Construction, Inc.	Springfield, MA
3	Carpenters Union #108	Springfield, MA
4	Community Works	Springfield, MA
5	East African Cultural Center	Springfield, MA
6	Gandara Springfield Family Resource Center	Springfield, MA
7	HAP Housing	Springfield, MA
8	Ironworkers Union #7	Springfield, MA
9	Laborers #999	Springfield, MA
10	Lighthouse/ Human Resources Unlimited	Springfield, MA
11	Neighbor to Neighbor	Springfield/Holyoke, MA
12	Springfield Veterans Services Dept.	Springfield, MA

#### <u>Notes:</u>

(1) 23 current partners.

(2) 6 new membership applications in from local Community Based Organizations.



Ref	Organization	Location
13	STCC Workforce Development Department	Springfield, MA
14	Training Resources of America	Western Massachusetts
15	Uptown Construction Collaborative	Springfield, MA
16	Urban League of Greater Springfield	Springfield, MA
17	Veteran's Inc.	Springfield, MA
18	We The Villagers	Springfield, MA
19	Western Mass. COSH	Western Massachusetts
20	Western Mass. Employment Collaborative	Springfield, MA
21	Westover Job Corps.	Westover, MA
22	Young Urban Engineering Entrepreneurship Academy	Springfield, MA
23	YWCA/Youth Build	Springfield, MA

#### <u>Notes:</u>

<sup>(2) 6</sup> new membership applications in from local Community Based Organizations.



<sup>(1) 23</sup> current partners.

January 18, 2017: Community Partners Network Meeting

#### **Meeting Highlights:**

- 13 Community Partners attended.
- Report on which new community organizations have submitted CPN membership applications, or made inquiries about joining the CPN.
- Review of upcoming CPN Training Calendar.
- Review of Upcoming Union Apprenticeship Enrollment/Application Dates.





- Finalizing the 2017 CPN Workplan
  - Advocacy Items
  - Referrals Update
  - Trainings needed/to be offered
  - Union Outreach Events/Collaboration
  - Working with the MGM Springfield
     Operations Team on Operations Hiring
  - Outreach Campaign & Membership Drive
  - On-Site Union Presentations (at the home of partnering CBO's)
- Consolidation of Action Committees





## **COMMUNITY PARTNERS NETWORK UPDATES**

#### **Action Teams Updates**

#### **Membership Team:**

- Planning for February Membership Drive & continuing to brainstorm ideas for member recruitment of new community based organizations.
- Directory of Community Partners Network organizations, individuals, and services is finalized and available on the MGM Springfield website and will be available on the CPN website.
- Following up on new membership request.





## **COMMUNITY PARTNERS NETWORK UPDATES**

#### **Action Teams Updates**

#### **Advocacy Team:**

- Advocacy meeting to work on identified CPN Advocacy priorities; including construction diversity.
- Continuing to reach out to local General Contractors and Construction projects in the region to meet with those owners and G.C.'s around Diversity Hiring and Contracting.
- Documenting Best Practices around Construction Diversity to be shared with other local developers.





## **COMMUNITY PARTNERS NETWORK UPDATES**

#### **Action Teams Updates**

#### **Work Readiness/Success Team:**


- Archiving and collection of Success Stories.
- Coordinating and tracking eligible and non-eligible union applicants.
- Tracking placement in unions, apprenticeship programs, and regional job sites.
- Tracking the diversity status of all referrals.
- Coordinating supportive services for non-eligible union referrals.
- Further vetting union eligible referrals before sending to union (trying to send unions the most successful union candidates).
- Coordinating the 2017 Training Calendar and Curriculum.



## **UNION PARTNERSHIP & OUTREACH**

# Continued meetings and discussions with local trade unions to include:

- Assistance with targeted diversity recruitment based on the needs of the individual trade union.
- Assistance with upcoming new Union Apprentice Enrollment events.
- Partnerships on upcoming outreach events.
- Addressing challenges of newly accepted union members and working with a community sponsor to assist in retaining new members.
- Sharing the MGM Labor Pool of eligible diverse union members looking for work as the unions' ramp up on the MGM Springfield project and other local construction projects.





# UNION PARTNERSHIP & OUTREACH

Continued referrals and tracking of new diverse union applicants in their union application process.

Capturing and tracking success stories and highlights:

2 newly identified union members looking for work identified through outreach and added to the MGM Springfield Available Labor Pool list and shared with Tishman Construction and MGM Springfield Sub-Contractors looking for union workers.





- January 11 & 18, 2017: Putnam Vocational Academy/Tishman Construction Mentorship Program
  - To date, approximately 75 students have participated in the mentoring program. Students have been given an overview and a tour of the project. The overview included information about safety, logistics, sequencing, design/construction phases, and enabling.
  - The following shops have participated in the program: Electrical, Carpentry, HVAC, Sheet Metal and Construction Craft Labor.







- In February, Tishman will conduct mock interviews at the school to choose 10-15 students that will come back to the project for a mentorship.
- Starting in March, two groups of 5-7 students will come back every two weeks to participate in visits to shops, other tours and lessons. The mentorship will not exceed 40 hours per student.
- Tishman will also coordinate a Construction Management Lesson for interested students.
- Gala in March: Tishman to attend school gala and provide a brief presentation about the successes of the program thus far and the direction we are moving in with the program.






 January 19, 2017: MGM Springfield Construction Outreach Session: Landscape/Hardscape Contractors







- January 26, 2017: Tishman Construction/ MGM Springfield Franklin County Vocational Technical High School Tour
  - A group of approximately 20 students and faculty from Franklin Tech visited the project.
  - Collaboration between MGM, Tishman and Ironworkers Local 7.
  - The group was given an overview and a tour of the project.
  - The overview included information about safety, logistics, sequencing, design/construction phases, and enabling.









- Ongoing Diversity Work: Regular workforce and subcontracting reviews with Tishman Construction
  - Daily Badging Reports
  - Workforce Projections
  - Diverse Spend Review & Projections
  - Issues with Unions or Subcontractors in meeting diversity goals
  - Upcoming Scopes of Work





- Ongoing Diversity Work: Regular Diversity Kick-Off and Review/Assistance Meetings with new and current subcontractors on the job site
  - For New Subs: Workforce diversity requirements areas where they will need assistance, past diversity performance on other jobs, what union (s) they will be calling on for workforce, and diversity commitment requirements.
  - For Current Subs: Review of diversity workforce and commitment requirements that they have challenges in meeting and discuss ways to assist subs who are low on a specific diversity goal.



- Ongoing Diversity Work:
  - MGM Springfield Construction Team Announces Union Construction Worker Office Hours.



## **UPCOMING OUTREACH/ EVENTS**

#### **Upcoming Diversity Outreach Work:**

- February, 2017: Community Partners Network Meeting
- February, 2017: Diversity Task Force Meeting
- March 1, 2017: MGM Springfield Furniture, Fixtures, & Equipment for Construction Phase Outreach Session, 9 a.m. – 3 p.m. @ Mass Mutual Center







## **DIVERSITY SUCCESS STORIES**

 MGM Springfield Union Construction Worker February 2017 Highlight:

#### **Ultimate Abatement, WBE**

 Women Owned Company and diverse work crew













# Construction Workforce



# WORKFORCE DIVERSITY STATISTICS - UNION AS OF JANUARY 31, 2017

Group	Project Goals	Project To Date %
Women	6.90%	8.72%
Minority	15.30%	28.99%
Veteran	8.00%	8.91%

#### **Notes**

(1) Statistics include all workforce reports that were received by MGM as of January 31, 2017.



## WORKFORCE DIVERSITY STATISTICS - TOTAL **AS OF JANUARY 31, 2017**

Group	Project Goals	Project To Date %
Women	6.90%	10.28%
Minority	15.30%	23.91%
Veteran	8.00%	10.43%

#### Notes:

- Statistics include all workforce reports that were received by MGM as of January 31, 2017.
- The Diversity plan approved by the MGC allows reporting to include hours allocated to multiple diversity categories. 6.39% of total workforce hours are included in two of the diversity categories and 0.28% of total workforce hours are included in three diversity categories.
- While this is not a reporting requirement of the approved diversity plan, the total hours worked through 4th Quarter 2016 is as follows:
  - Approximately 36% are from Springfield/ Surrounding Communities
    Approximately 58% are from Western Massachusetts

  - Approximately 83% are from Massachusetts



## **WORKFORCE 3 MONTH LOOK AHEAD**

- 1. Work in Progress Water/Sewer/Gas/Electric Infrastructure
- 2. Work in Progress Garage Foundations
- 3. Work in Progress Generator Switch Gear Area
- 4. Work in Progress Underground MEP Hotel Podium
- 5. Work in Progress Concrete Slab on Grade for Podium
- 6. Work in Progress Pre-cast Garage Elements
- 7. Work in Progress Garage Erection
- 8. Work in Progress Steel Erection for Hotel Podium
- 9. Work in Progress Temp Heating

- 10. Work in Progress Interior Fitout of 95 State
- 11. Work in Progress Scaffolding
- 12. Work in Progress Spray Fireproofing
- 13. Work in Progress Concrete Slab on Metal Deck
- 14. Work in Progress CEF Masonry
- 15. Work in Progress Garage Interior MEP, Sprinklers, Storm
- 16. Feb 2017 MEP Distribution for Podium
- 17. Feb 2017 Interior Masonry
- 18. Mar 2017 Building Enclosure
- 19. Apr 2017 Interior Framing



# Design & Construction Commitments



## DESIGN & CONSTRUCTION COMMITMENTS THROUGH JANUARY 31, 2017

Group	Project Goals	Commitments	Variance	Company Count	Value
WBE	10.0%	16.9%	6.9%	52	\$47.12M
MBE	5.0%	7.7%	2.7%	33	\$21.56M
VBE	2.0%	5.3%	3.3%	15	\$14.88M

#### Notes:

- Total Commitments through January 31, 2017 are \$279.0M. Includes companies that are certified with the following agencies:
  - MBE Massachusetts Supplier Diversity Office or Greater New England Minority Supplier Development Council.
  - WBE Massachusetts Supplier Diversity Office or Women's Business Enterprise National Council.
  - VBE United States Department of Veteran Affairs or Massachusetts Gaming Commission.

WBE = Woman-owned Business Enterprise; MBE = Minority-owned Business Enterprise; VBE = Veteran-owned Business Enterprise.



# Design & Consulting Commitments



### DESIGN & CONSULTING COMMITMENTS THROUGH JANUARY 31, 2017

Group	Project Goals	Commitments	Company Count	Value
WBE	10.0%	14.1%	15	\$5.20M
MBE	5.0%	12.1%	15	\$4.49M
VBE (3)	2.0%	4.5%	2	\$1.67M

#### Notes:

- Total Commitments through January 31, 2017 are \$36.9M.
- Includes companies that are certified with the following agencies:
  - MBE Massachusetts Supplier Diversity Office or Greater New England Minority Supplier Development Council. WBE Massachusetts Supplier Diversity Office or Women's Business Enterprise National Council.

  - VBE United States Department of Veteran Affairs or Massachusetts Gaming Commission.

WBE = Woman-owned Business Enterprise; MBE = Minority-owned Business Enterprise; VBE = Veteran-owned Business Enterprise.



#### DESIGN & CONSULTING COMMITMENTS THROUGH JANUARY 31, 2017

Ref	Company	Scope	Location	Diversity Status
1	A I Engineers, Inc.	Construction Engineering and Inspection	Middletown, CT	MBE
2	AAC Investments, LLC	Interior Design	Los Angeles, CA	WBE
3	AFO Project Consulting, LLC	Construction Consulting	Las Vegas, NV	VBE
4	Akal Engineering, Inc.	MEP Consulting Engineering Services	Boylston, MA	MBE
5	Andelman & Lelek Engineering, Inc.	Energy Modeling	Norwood, MA	WBE
6	Black Hawk Group	Consulting Engineer Services	Philadelphia, PA	MBE
7	C&C Consulting Engineers, LLC	Structural Peer Review	Allston, MA	MBE
8	Calvin Consulting Services, LLC	Construction Consulting	Las Vegas, NV	WBE
9	Communications for Design LLC	Design and Project Management Support Services	Northfield, MN	WBE
10	Convergent Technologies	Acoustics/ Audio Visual/ IT/ Low Voltage	Lockport, NY	WBE
11	Copley Wolff Design Group, Inc.	Full Landscape Architectural Services	Boston, MA	WBE
12	Desert Construction Consulting, Ltd	Estimating and Contractor Bidding Services	Henderson, NV	MBE
13	Desman, Inc.	Parking Garage Bridging Documents (LOA)	Boston, MA	MBE
14	Dietz & Company Architects, Inc.	Full Service Architecture and Interior Design	Springfield, MA	WBE
15	Engineers Design Group, Inc.	Structural Engineering Consulting Services	Malden, MA	MBE
16	Erin Chrusciel Photography, LLC	Photography	East Longmeadow, MA	WBE

- Includes companies that are certified with the following agencies:
  - MBE Massachusetts Supplier Diversity Office or Greater New England Minority Supplier Development Council. WBE Massachusetts Supplier Diversity Office or Women's Business Enterprise National Council. VBE United States Department of Veteran Affairs or Massachusetts Gaming Commission.
- Green highlighted companies have been paid as of December 31, 2016.
- WBE = Woman-owned Business Enterprise; MBE = Minority-owned Business Enterprise; VBE = Veteran-owned Business Enterprise.



### DESIGN & CONSULTING COMMITMENTS THROUGH JANUARY 31, 2017

Ref	Company	Scope	Location	Diversity Status
17	Fernandez & Associates	Fire Protection Design and Code Consulting Services	Byfield, MA	MBE
18	JoAnn Jones	Administrative Services	Henderson, NV	WBE
19	Keville Enterprises, Inc.	Construction Management and Inspection	Marshfield, MA	WBE
20	Marshall Moya Design, LLC	Architectural Services	Washington, DC	MBE
21	MCLA, Inc.	Lighting	Washington, DC	WBE
22	Nitsch Engineering, Inc.	Engineering Services	Boston, MA	WBE
23	Pristine Engineers, Inc.	MEP Peer Review Services	Raynham, MA	MBE
24	Renderready, LLC	Rendering and Graphic Design	Albuquerque, NM	MBE
25	Soden Sustainability Consulting, LLC	LEED	Winchester, MA	WBE
26	Spec's Design Group, LLC	Interior Design	Springfield, MA	WBE
27	Stevens & Associates	Façade Stabilization Design	Brattleboro, VT	VBE
28	Timothy Haahs & Associates, Inc.	Architect and Engineer of Record/ Parking Consultant	Blue Bell, PA	MBE
29	US Inspection & Consulting, LLC	Construction Inspections	Lake Havasu City, AZ	MBE
30	VAV International, Inc.	Mechanical Consulting	Woburn, MA	MBE
31	WA Architects, Inc.	Architectural Services	Cleveland, OH	MBE
32	YA Construction Services, LLC	MEP Peer Review	St. Louis, MO	WBE

- Includes companies that are certified with the following agencies:
  - MBE Massachusetts Supplier Diversity Office or Greater New England Minority Supplier Development Council. WBE Massachusetts Supplier Diversity Office or Women's Business Enterprise National Council. VBE United States Department of Veteran Affairs or Massachusetts Gaming Commission.
- Green highlighted companies have been paid as of December 31, 2016.

WBE = Woman-owned Business Enterprise; MBE = Minority-owned Business Enterprise; VBE = Veteran-owned Business Enterprise.



# Construction Commitments



### **CONSTRUCTION COMMITMENTS THROUGH JANUARY 31, 2017**

Group	Project Goals	Commitments	Company Count	Value
WBE	10.0%	17.3%	37	\$41.92M
MBE	5.0%	7.1%	17	\$17.08M
VBE	2.0%	5.5%	13	\$13.20M

#### Notes:

- Total Commitments through January 31, 2017 are \$242.0M.
- Includes companies that are certified with the following agencies:
  - MBE Massachusetts Supplier Diversity Office or Greater New England Minority Supplier Development Council. WBE Massachusetts Supplier Diversity Office or Women's Business Enterprise National Council.

  - VBE United States Department of Veteran Affairs or Massachusetts Gaming Commission.

WBE = Woman-owned Business Enterprise; MBE = Minority-owned Business Enterprise; VBE = Veteran-owned Business Enterprise.



Ref	Company	Scope	Location	Diversity Status
1	Aces Enterprises, LLC	Steel Plate Supplier	Dunlap, IL	VBE
2	AeroSage, LLC	Materials Fabricator	Tampa, FL	VBE
3	All American Signs	Signage	Plymouth, MA	VBE
4	Alonzee Consulting	Construction Consulting	Las Vegas, NV	WBE
5	American Environmental, Inc.	Abatement	Holyoke, MA	MBE
6	Architectural Products, Inc.	Glass and Glazing	Burlington, CT	WBE
7	Arrow Security Corporation	Security Guard Services	Springfield, MA	VBE
8	Ayala Excavating and Trucking, LLC	Trucking	Springfield, MA	MBE
9	BECO Electrical Contractors, Inc.	Electrical	Monson, MA	VBE
10	Berkshire Concrete Cutting, LLC	Saw Cutting	Torrington, CT	WBE
11	Brican, Inc.	General Contracting Services	Springfield, MA	VBE
12	C&C Contractors, LLC	Trucking Services	Springfield, MA	MBE
13	C&D Electronics, Inc.	Cabling, Wiring, Electronics Supplier	Holyoke, MA	WBE/MBE
14	Capasso Restoration, Inc.	Masonry Contractor	North Haven, CT	WBE
15	Chabot & Burnett Construction Co., Inc.	Masonry Contractor	Agawam, MA	WBE

#### Notes:

<sup>(1)</sup> Green highlighted companies have worked on site and been paid as of December 31, 2016.

WBE = Woman-owned Business Enterprise; MBE = Minority-owned Business Enterprise; VBE = Veteran-owned Business Enterprise.



Ref	Company	Scope	Location	Diversity Status
16	CK Flooring Solutions, Inc.	Carpet Installer	Chicopee, MA	WBE
17	CMJ, LLC	Property Management/Maintenance	Springfield, MA	MBE
18	Connecticut Drywall Finishing, Inc.	Drywall	West Springfield, MA	WBE
19	Connecticut Temperature Controls, LLC	Controls	Newington, CT	VBE
20	Coghlin Electrical Contractors, Inc.	Electrical Services	Worcester, MA	WBE
21	C.R. Levesque Trucking Corp.	Hauling & Equipment Transportation	Monson, MA	WBE
22	Davenport Advisors, LLC	Property Management/ Maintenance	Boston, MA	MBE
23	Dependable Masonry Construction Company, Inc.	Masonry and Brickpaving	North Reading, MA	MBE
24	Eastern General Contractors, Inc.	General Contractor - Rigging	Springfield, MA	MBE
25	EDM Construction, Inc.	Carpentry & Structural Steel Erection	Merrimac, MA	WBE
26	E L Waterman, Inc.	Pipe Supplier	Foxboro, MA	WBE
27	Evermore Light & Power, Inc.	Electrical	Somerville, MA	WBE
28	Fabiano Oil Corp.	Fuel & Oil Supplier	Wrentham, MA	WBE
29	Fisher Contracting Corporation	General Contracting Services	Worcester, MA	WBE
30	Federal Concrete, Inc.	Concrete Services	Hopedale, MA	WBE
31	Fletcher Sewer & Drain, Inc.	Inspection - FEIR	Ludlow, MA	WBE
32	Folan Waterproofing and Construction Company, Inc.	Masonry Contractors & Waterproofing	South Easton, MA	WBE
33	Frisoli Electric, Inc.	Electrical	Holbrook, MA	VBE

#### Notes:



<sup>(1)</sup> Green highlighted companies have worked on site and been paid as of December 31, 2016.

WBE = Woman-owned Business Enterprise; MBE = Minority-owned Business Enterprise; VBE = Veteran-owned Business Enterprise.

Ref	Company	Scope	Location	Diversity Status
34	Gomes Construction Co. Inc.	Utility Connections	Ludlow, MA	WBE
35	Granite City Electric Supply Company, Inc.	Electrical Supplier	Quincy, MA	WBE
36	Green Insulation, Inc.	Insulation	Adams, MA	WBE
37	H B Welding, Inc.	Steel, Welding, Iron Work	Johnston, RI	WBE
38	Homeland Mechanical, LLC	Pipe Supplier	Quincy, MA	VBE
39	Industrial Flame Cutting, Inc.	Steel Plate Supplier	Beacon Falls, CT	VBE
40	JMK Building Supply, Inc	Drywall	Colchester, CT	WBE
41	JRL Construction, Inc.	General Contractor - Demolition	Springfield, MA	VBE
42	Kittredge Equipment Company, Inc.	Kitchen Equipment	Agawam, MA	WBE
43	L.K. Sheet Metal, Inc.	Sheet Metal	East Hartford, CT	WBE
44	Larry's Trucking Co.	Trucking	Springfield, MA	MBE
45	Lindon Group	Piping Materials	East Providence, RI	WBE
46	Medeiros Hydroseeding & Landscaping Construction, Inc.	Trucking and Soil Materials	Monson, MA	MBE
47	Moor Metals, Inc.	Sales and Distribution of Metals	Holliston, MA	MBE
48	Ms. Pipe, LLC	Procurement of Valves, Pipes and Fittings	South Windsor, CT	WBE
49	New England Foundation Company, Inc.	Helical Piles	Boston, MA	WBE
50	Northeastern Steel Corporation	Steel Distributor	Revere, MA	MBE

#### Notes:

(1) Green highlighted companies have worked on site and been paid as of December 31, 2016.

WBE = Woman-owned Business Enterprise; MBE = Minority-owned Business Enterprise; VBE = Veteran-owned Business Enterprise.



Ref	Company	Scope	Location	Diversity Status
51	Performance Testing & Balancing LLC	Testing & Balancing	South Hampton, MA	VBE
52	Rebars & Mesh, Inc.	Concrete	Haverhill, MA	WBE
53	Regis Steel Corporation	Steel Erection/ Reinforcing	Fall River, MA	MBE
54	S&F Concrete Contractors, Inc.	Concrete	Hudson, MA	MBE
55	Security Construction Services, Inc.	Fencing	Hudson, MA	WBE
56	SOS Corporation	Construction Cleaning, Selective Interior Demolition	Milford, MA	WBE
57	Steere Engineering, Inc.	Engineering Services	Warwick, RI	WBE
58	Strategic Environmental Services, Inc.	Environmental Consultants	Sutton, MA	WBE
59	Supplies Exchange Systems	Materials Supplier	Dorchester, MA	MBE
60	Tavares, LLC	Fireproofing	Providence, RI	MBE
61	T & M Equipment Corporation	Excavating Contractor	Springfield, MA	VBE
62	Titan Roofing Company	Roofing	Springfield, MA	MBE
63	Triton Leasing and Rental, Inc.	Demolition & Abatement	Feeding Hills,MA	WBE
64	Ultimate Abatement Company, Inc.	Abatement	Plainfield, MA	WBE
65	Welch Associates Land Surveyors, Inc.	Land Surveying	West Bridgewater, MA	WBE
66	Willow Tree Outdoor, LLC	Landscape	Springfield, MA	WBE
67	Younger Brothers Construction, LLC	Materials Supplier	Watertown, MA	MBE

#### Notes:

(1) Green highlighted companies have worked on site and been paid as of December 31, 2016.

WBE = Woman-owned Business Enterprise; MBE = Minority-owned Business Enterprise; VBE = Veteran-owned Business Enterprise.



		This Month's Workforce Diversity Statistics				Project To Date Workforce Diversity Statistics											
				Wome		Mino		Veter	ran		Women		Mino	rity	Vetera	an	
		Employee	This Month's Total							Employee	Project To Date						
Reference	Company	Count	Hours	Hours	%	Hours	%	Hours	%	Count	Total Hours	Hours	%	Hours	%	Hours	%
1	Acranom Masonry Enterprises, Inc.	-	0.00	0.00	0.00%	0.00	0.00%	0.00	0.00%	13	1,580.50	0.00	0.00%	824.50	52.17%	0.00	0.00%
2	AeroClean	4	224.00	0.00	0.00%	96.00	42.86%	0.00	0.00%	14	1,964.00	0.00	0.00%	943.50	48.04%	0.00	0.00%
3	Allied Fire Protection, Inc.	-	0.00	0.00	0.00%	0.00	0.00%	0.00	0.00%	9	1,354.00	0.00	0.00%	256.00	18.91%	0.00	0.00%
4	American Environmental, Inc.	-	0.00	0.00	0.00%	0.00	0.00%	0.00	0.00%	188	27,425.75	1,530.00	5.58%	24,245.25	88.40%	288.50	1.05%
5	AmQuip Crane Rental LLC	2	160.00	0.00	0.00%	80.00	50.00%	0.00	0.00%	8	1,471.50	0.00	0.00%	719.50	48.90%	0.00	0.00%
6	Ayotte & King For Tile, Inc	-	0.00	0.00	0.00%	0.00	0.00%	0.00	0.00%	24	450.50	0.00	0.00%	4.00	0.89%	0.00	0.00%
7	Bay Crane Northeast	-	0.00	0.00	0.00%	0.00	0.00%	0.00	0.00%	1	10.00	0.00	0.00%	0.00	0.00%	0.00	0.00%
8	Bay State Elevator Co. BECO Electrical Contractors, Inc.	-	0.00	0.00	0.00%	0.00	0.00%	0.00	0.00%	8	315.00 3,433.50	0.00	0.00%	0.00 1,116.50	0.00% 32.52%	2,088.00	0.00%
10	Beckshire Concrete Cutting	-	0.00	0.00	0.00%	0.00	0.00%	0.00	0.00%	3	24.50	0.00	0.00%	0.00	0.00%	7.50	30.61%
11	Berlin Steel Construction Company	61	6,731.50	529.50	7.87%	874.00	12.98%	452.50	6.72%	73	21,414.00	2,056.50	9.60%	3,369.00	15.73%	2,322.50	10.85%
12	Blakeslee Prestress, Inc.	23	3,635.00	262.00	7.21%	399.00	10.98%	361.00	9.93%	37	13,331.00	1,245.50	9.34%	1,581.50	11.86%	1,035.00	7.76%
13	Chabot & Burnett Construction Co., Inc.	10	1,034.00	32.00	3.09%	269.00	26.02%	121.00	11.70%	21	2,381.50	32.00	1.34%	465.00	19.53%	223.00	9.36%
14	Champlain Masonry, Inc.	-	0.00	0.00	0.00%	0.00	0.00%	0.00	0.00%	36	5,090.75	100.00	1.96%	1,492.00	29.31%	688.00	13.51%
15	Chandler Architectural Products	-	0.00	0.00	0.00%	0.00	0.00%	0.00	0.00%	13	455.50	0.00	0.00%	53.00	11.64%	64.00	14.05%
16	CK Flooring Solutions, Inc.	-	0.00	0.00	0.00%	0.00	0.00%	0.00	0.00%	11	279.00	0.00	0.00%	0.00	0.00%	0.00	0.00%
17	Coghlin Electrical Contractors, Inc.	14	1,309.00	144.00	11.00%	164.00	12.53%	148.00	11.31%	26	4,720.00	232.00	4.92%	319.00	6.76%	535.00	11.33%
18	Collins Electrical	11	1,069.50	104.00	9.72%	216.00	20.20%	172.00	16.08%	46	12,200.50	2,033.50	16.67%	1,269.00	10.40%	2,025.00	16.60%
19	Commonwealth Guardrail, Inc.	-	0.00	0.00	0.00%	0.00	0.00%	0.00	0.00%	17	690.00	4.00	0.58%	69.00	10.00%	0.00	0.00%
20	Connecticut Drywall Finishing, Inc.	-	0.00	0.00	0.00%	0.00	0.00%	0.00	0.00%	20	1,335.50	0.00	0.00%	158.50	11.87%	0.00	0.00%
21	Conte Company, LLC EDM Construction, Inc.	=	0.00	0.00	0.00%	0.00	0.00%	0.00	0.00%	9	24.00 287.50	0.00 30.50	0.00%	0.00	0.00% 34.26%	8.00 94.50	33.33% 32.87%
22 23	EDW Construction, Inc.  EF Corcoran Plumbing & Heating, Inc.	-	0.00	0.00	0.00%	0.00	0.00%	0.00	0.00%	1	16.00	16.00	10.61%	98.50 0.00	0.00%	0.00	0.00%
24	Evermore Light and Power, Inc.	-	0.00	0.00	0.00%	0.00	0.00%	0.00	0.00%	4	613.50	0.00	0.00%	0.00	0.00%	0.00	0.00%
25	Federal Concrete, Inc.	14	658.00	84.00	12.77%	56.00	8.51%	51.00	7.75%	64	17,936.00	1,464.50	8.17%	3,364.00	18.76%	1,391.50	7.76%
26	Folan Waterproofing & Construction		0.00	0.00	0.00%	0.00	0.00%	0.00	0.00%	9	1,263.00	0.00	0.00%	534.50	42.32%	0.00	0.00%
27	Fontaine Bros, Inc.	1	8.00	0.00	0.00%	0.00	0.00%	0.00	0.00%	52	5,815.00	568.00	9.77%	2,016.00	34.67%	0.00	0.00%
28	Food Equipment Installation, Inc.	-	0.00	0.00	0.00%	0.00	0.00%	0.00	0.00%	4	116.00	0.00	0.00%	0.00	0.00%	0.00	0.00%
29	Frisoli Electric Inc.	-	0.00	0.00	0.00%	0.00	0.00%	0.00	0.00%	1	299.00	0.00	0.00%	0.00	0.00%	0.00	0.00%
30	Fusion Electric, Inc.	-	0.00	0.00	0.00%	0.00	0.00%	0.00	0.00%	2	112.00	0.00	0.00%	104.00	92.86%	0.00	0.00%
31	Gagliarducci Construction, Inc.	-	0.00	0.00	0.00%	0.00	0.00%	0.00	0.00%	47	4,262.50	635.00	14.90%	709.50	16.65%	906.50	21.27%
32	Gomes Construction Company, Inc.	-	0.00	0.00	0.00%	0.00	0.00%	0.00	0.00%	4	575.50	0.00	0.00%	0.00	0.00%	0.00	0.00%
33	Harry Grodsky & Co.	6	409.50	40.00	9.77%	105.50	25.76%	0.00	0.00%	43	11,422.00	746.50	6.54%	1,130.50	9.90%	0.00	0.00%
34	Hayward Baker Inc.	-	0.00	0.00	0.00%	0.00	0.00%	0.00	0.00%	36	4,465.50	306.50	6.86%	1,170.50	26.21%	775.00	17.36%
35	Heritage Restoration, Inc.	8	741.00	0.00	0.00%	272.00	36.71%	0.00	0.00%	10	1,186.00	82.00	6.91%	402.00	33.90%	0.00	0.00%
36	Hickman & Sgroi Electric Inc.	-	0.00	0.00	0.00%	0.00	0.00%	0.00	0.00%	2	192.00	0.00	0.00%	0.00	0.00%	0.00	0.00%
37 38	Cyn Environmental Services  JDC Demolition	-	0.00	0.00	0.00%	0.00	0.00%	0.00	0.00%	23	24.00 3,504.00	0.00 400.00	0.00% 11.42%	24.00 734.00	100.00% 20.95%	0.00 160.00	0.00% 4.57%
39	Jones Engineering LLC	-	0.00	0.00	0.00%	0.00	0.00%	0.00	0.00%	23	168.00	0.00	0.00%	0.00	0.00%	0.00	0.00%
40	JRL Construction, Inc.	16	1,084.50	295.50	27.25%	483.50	44.58%	328.50	30.29%	54	21,754.45	3,107.10	14.28%	7,996.00	36.76%	4.249.50	19.53%
41	L.K. Sheet Metal, Inc.	-	0.00	0.00	0.00%	0.00	0.00%	0.00	0.00%	9	2,925.50	294.00	10.05%	0.00	0.00%	0.00	0.00%
42	Langan Insulation LLC	_	0.00	0.00	0.00%	0.00	0.00%	0.00	0.00%	2	568.00	0.00	0.00%	0.00	0.00%	0.00	0.00%
43	M.L. Schmitt, Inc.	7	567.25	0.00	0.00%	77.75	13.71%	87.75	15.47%	7	729.75	0.00	0.00%	77.75	10.65%	87.75	12.02%
44	Marr Scaffold	3	24.00	0.00	0.00%	0.00	0.00%	0.00	0.00%	18	551.00	0.00	0.00%	253.00	45.92%	16.50	2.99%
45	Marguerite Concrete	13		0.00	0.00%	0.00	0.00%	12.00	6.32%	25	719.00	0.00	0.00%	45.00	6.26%	26.50	3.69%
46	Medeiros Hydroseeding & Landscape Construction, Inc.	-	0.00	0.00	0.00%	0.00	0.00%	0.00	0.00%	2	17.00	0.00	0.00%	11.00	64.71%	0.00	0.00%
47	Moran Sheet Metal, Inc.	-	0.00	0.00	0.00%	0.00	0.00%	0.00	0.00%	8	213.00	0.00	0.00%	24.00	11.27%	0.00	0.00%
48	NER Construction Management	-	0.00	0.00	0.00%	0.00	0.00%	0.00	0.00%	10	893.00	0.00	0.00%	245.00	27.44%	0.00	0.00%
49	New England Foundation Co., Inc.	-	0.00	0.00	0.00%	0.00	0.00%	0.00	0.00%	20	2,727.00	0.00	0.00%	587.50	21.54%	226.00	8.29%
50	Northeast Lighting Protection, LLC	2	16.86	0.00	0.00%	8.43	50.00%	0.00	0.00%	3	150.01	0.00	0.00%	53.53	35.68%	0.00	0.00%
51	Northeast Steel Erectors  Northeastern Steel Corporation	-	0.00	0.00	0.00%	0.00	0.00%	0.00	0.00%	7	1,335.00 64.00	34.00 9.00	2.55% 14.06%	183.00	13.71% 78.13%	393.00 0.00	29.44% 0.00%
52 53	Northeastern Steel Corporation  Northern General	-	0.00 49.00	0.00	0.00%	20.00	0.00% 40.82%	0.00	0.00%	71	24,049.50	1,440.50	14.06% 5.99%	50.00 3,996.50	78.13% 16.62%	981.00	4.08%
53	P. Gioioso & Sons Inc.	6	0.00	0.00	0.00%	0.00	0.00%	0.00	0.00%	9	834.50	1,440.50	13.72%	0.00	0.00%	0.00	0.00%
55	Palmer Paving Corporation		0.00	0.00	0.00%	0.00	0.00%	0.00	0.00%	50	708.00	34.50	4.87%	14.00	1.98%	0.00	0.00%
56	Performance Testing & Balancing, LLC	<del>-</del>	0.00	0.00	0.00%	0.00	0.00%	0.00	0.00%	3	64.00	0.00	0.00%	0.00	0.00%	38.00	59.38%
57	Professional Drywall Construction Inc.	_	0.00	0.00	0.00%	0.00	0.00%	0.00	0.00%	64	3,793.50	196.50	5.18%	776.50	20.47%	347.00	9.15%
58	Regis Steel Corp	8	577.00	152.00	26.34%	0.00	0.00%	0.00	0.00%	55	7,099.00	1,059.50	14.92%	2,039.00	28.72%	289.00	4.07%
59	RoadSafe Traffic Systems	-	0.00	0.00	0.00%	0.00	0.00%	0.00	0.00%	3	25.00	0.00	0.00%	0.00	0.00%	0.00	0.00%
60	S & F Concrete Contractors, Inc.	47	2,434.00	178.00	7.31%	567.50	23.32%	185.00	7.60%	216	35,956.50	1,822.00	5.07%	9,735.50	27.08%	3,054.50	8.49%
61	Safespan	-	0.00	0.00	0.00%	0.00	0.00%	0.00	0.00%	6	356.00	0.00	0.00%	56.00	15.73%	0.00	0.00%
	Safway Services	15	488.00	32.00	6.56%	384.00	78.69%	64.00	13.11%	15	488.00	32.00	6.56%	384.00	78.69%	64.00	13.11%

workforce Diversity	керо
As of: January 31, 2017	

				This Month's	Workforce D	iversity Statist	ics					Project To Da	te Workforce	Diversity Statis	tics		
				Wome	en	Mino	rity	Veter	an			Wom	ien	Minor	ity	Vetera	an
		Employee	This Month's Total							Employee	Project To Date						
Reference	Company	Count	Hours	Hours	%	Hours	%	Hours	%	Count	Total Hours	Hours	%	Hours	%	Hours	%
62	Save-On-Wall Co., Inc.	-	0.00	0.00	0.00%	0.00	0.00%	0.00	0.00%	9	290.50	45.00	15.49%	45.00	15.49%	8.00	2.75%
63	Security Construction Services, Inc. d/b/a: Security Fence Co.	-	0.00	0.00	0.00%	0.00	0.00%	0.00	0.00%	14	3,866.00	300.00	7.76%	1,233.25	31.90%	40.00	1.03%
64	Soep Painting Corp	-	0.00	0.00	0.00%	0.00	0.00%	0.00	0.00%	10	1,475.50	0.00	0.00%	6.00	0.41%	0.00	0.00%
65	Stamford Wrecking	3	224.00	0.00	0.00%	0.00	0.00%	0.00	0.00%	9	1,413.00	76.00	5.38%	122.00	8.63%	74.00	5.24%
66	Superior Caulking & Waterproofing Co., Inc.	-	0.00	0.00	0.00%	0.00	0.00%	0.00	0.00%	7	193.00	0.00	0.00%	155.50	80.57%	0.00	0.00%
67	T & M Equipment Corporation	5	475.50	113.50	23.87%	113.50	23.87%	0.00	0.00%	61	24,333.05	2,026.00	8.33%	4,719.55	19.40%	1,008.50	4.14%
68	Tech Valley Contracting, LLC	-	0.00	0.00	0.00%	0.00	0.00%	0.00	0.00%	8	2,018.00	206.00	10.21%	0.00	0.00%	0.00	0.00%
69	Tishman	7	1,120.00	200.00	17.86%	200.00	17.86%	200.00	17.86%	18	15,541.00	2,581.00	16.61%	3,280.00	21.11%	5,200.00	33.46%
70	Titan Roofing Company	-	0.00	0.00	0.00%	0.00	0.00%	0.00	0.00%	38	1,720.50	0.00	0.00%	201.00	11.68%	138.00	8.02%
71	T.J. Conway Company	16	1,438.00	152.00	10.57%	251.00	17.45%	168.00	11.68%	43	8,354.50	539.00	6.45%	1,224.00	14.65%	513.00	6.14%
72	Triton Leasing and Rental, Inc.	-	0.00	0.00	0.00%	0.00	0.00%	0.00	0.00%	35	3,187.50	0.00	0.00%	1,547.50	48.55%	239.00	7.50%
73	Ultimate Abatement Company, Inc.	-	0.00	0.00	0.00%	0.00	0.00%	0.00	0.00%	48	10,430.50	3,632.50	34.83%	10,119.50	97.02%	0.00	0.00%
74	Universal Electric Co.	-	0.00	0.00	0.00%	0.00	0.00%	0.00	0.00%	18	5,635.00	556.50	9.88%	1,284.50	22.80%	394.00	6.99%
75	William Roberts Electric Co., Inc.	2	13.00	0.00	0.00%	0.00	0.00%	0.00	0.00%	6	549.50	0.00	0.00%	93.00	16.92%	0.00	0.00%
76	Willow Tree Outdoor, LLC	-	0.00	0.00	0.00%	0.00	0.00%	0.00	0.00%	5	261.50	0.00	0.00%	105.50	40.34%	0.00	0.00%
77	Wolfe House Movers, LLC	-	0.00	0.00	0.00%	0.00	0.00%	0.00	0.00%	10	1,194.50	0.00	0.00%	306.00	25.62%	228.00	19.09%
78	Wolverine Fire Protection Co	2	76.00	0.00	0.00%	38.00	50.00%	0.00	0.00%	8	490.00	0.00	0.00%	191.00	38.98%	0.00	0.00%
79	Worcester Elevator Co., Inc.	-	0.00	0.00	0.00%	0.00	0.00%	0.00	0.00%	2	12.00	0.00	0.00%	0.00	0.00%	6.00	50.00%
Total - Unions		306	24,756.61	2,318.50	9.37%	4,675.18	18.88%	2,350.75	9.50%	1,908	339,194.76	29,588.10	8.72%	98,333.33	28.99%	30,233.25	8.91%
80	On-Site Design / Management	75	7,871.50	1,173.75	14.91%	1,274.50	16.19%	882.25	11.21%	264	128,301.15	18,485.75	14.41%	13,442.90	10.48%	18,522.55	14.44%
Total	On the Design / Wanagement	381	32,628.11	3,492.25	10.70%	5,949.68	18.23%	3,233.00	9.91%	2.172	467,495.91	48,073.85	10.28%	111,776.23	23.91%	48,755.80	10.43%

Totals - Overall										
Group Project Goals Project To Date Del										
Women	6.90%	10.28%	3.38%							
Minority	15.30%	23.91%	8.61%							
Veteran	8.00%	10.43%	2.43%							

- Notes:
  (1) Statistics include all workforce reports that were received by MGM as of January 31, 2017.
  (2) The total number of unique union workers that have worked on site is approximately 1,792. The 1,908 union workers identified above includes workers that have worked for multiple companies.

				This Month's	Workforce I	Diversity Statis	tics					Project To Da	ate Workford	e Diversity Statis	stics		
				Wom		Mino		Vete	eran				men	Mino		Veter	an
Dofomonoo	Union	Employee Count	This Month's Total Hours	Поли	9/	Пошна	9/	Пони	0/	Employee Count	Project To Date Total Hours	Пошия	9/	House	%	Пони	%
Reference	Union	Count		Hours	%	Hours	%	Hours	%	Count		Hours	%	Hours		Hours	
1	AFSCME Local #230	0	0.00	0.00	0.00%	0.00	0.00%	0.00	0.00%	1	48.00	0.00	0.00%	48.00	100.00%	0.00	0.00
2	Asbestos Workers #6	0	0.00	0.00	0.00%	0.00	0.00%	0.00	0.00%	26	2,864.50	0.00	0.00%	1,483.50	51.79%	239.00	8.34
	Boston Plasters' & Cement Masons' - Asphalt Layers' Union #534	17	423.50 0.00	0.00	0.00%	58.50 0.00	13.81% 0.00%	12.00 0.00	2.83% 0.00%	52 7	2,064.50 572.00	0.00	0.00%	257.50 11.00	12.47% 1.92%	30.50 0.00	0.00
5	Bricklayers Local #1 Bricklayers Local #3	16	1,766.50	0.00	0.00%	272.00	15.40%	0.00	0.00%	94	12,353.00	288.00	2.33%	2,794.50	22.62%	679.50	5.50
6	Carpenters - Local #108	28	1,741.00	310.00	17.81%	498.00	28.60%	266.00	15.28%	222	45,046.60	4,102.50	9.11%	12,120.50	26.91%	7,094.00	15.75
7	Carpenters Local #107	3	248.00	0.00	0.00%	48.00	19.35%	0.00	0.00%	6		0.00	0.00%	48.00	2.30%	0.00	0.00
8	Carpenters Local #210	0	0.00	0.00	0.00%	0.00	0.00%	0.00	0.00%	2	16.00	0.00	0.00%	0.00	0.00%	8.00	50.00
9	Carpenters Local #33	1	24.00	0.00	0.00%	0.00	0.00%	0.00	0.00%	6	184.00	45.00	24.46%	0.00	0.00%	0.00	0.00
10	Carpenters Local #424	1	40.00	0.00	0.00%	40.00	100.00%	40.00	100.00%	1	40.00	0.00	0.00%	40.00	100.00%	40.00	100.00
11	Carpenters Local #475	0	0.00	0.00	0.00%	0.00	0.00%	0.00	0.00%	1	39.00	0.00	0.00%	0.00	0.00%	0.00	0.00
12	CT Bricklayers #1	1	9.50	0.00	0.00%	0.00	0.00%	0.00	0.00%	2	33.50	0.00	0.00%	24.00	71.64%	0.00	0.00
13	Floorcoverers Local #2168	0	0.00	0.00	0.00%	0.00	0.00%	0.00	0.00%	18	352.50	0.00	0.00%	4.00	1.13%	0.00	0.00
14	International Association of Iron Workers Local #7	53	5,698.50	339.50	5.96%	732.00	12.85%	203.50	3.57%	82	19,928.00	1,410.50	7.08%	3,043.00	15.27%	2,007.00	10.07
15	International Brotherhood of Electrical Workers - IBEW Local #455	0	0.00	0.00	0.00%	0.00	0.00%	0.00	0.00%	3	112.25	50.75	45.21%	112.25	100.00%	0.00	0.00
16	International Brotherhood of Electrical Workers - IBEW Local #7	34	2,958.75	248.00	8.38%	457.75	15.47%	407.75	13.78%	125	28,525.75	2,822.00	9.89%	4,295.75	15.06%	5,129.75	17.98
17	International Brotherhood of Electrical Workers - IBEW Local #35	2	16.86	0.00	0.00%	8.43	50.00%	0.00	0.00%	3		0.00	0.00%	53.53	35.68%	0.00	0.00
18	International Brotherhood of Electrical Workers - IBEW 2nd District	0	0.00	0.00	0.00%	0.00	0.00%	0.00	0.00%	1	23.00	0.00	0.00%	0.00	0.00%	0.00	0.00
19	International Union of Elevator Constructors Local #4	0	0.00	0.00	0.00%	0.00	0.00%	0.00	0.00%	1	8.00	0.00	0.00%	0.00	0.00%	0.00	0.00
20	International Union of Elevator Constructors Local #41	0	0.00	0.00	0.00%	0.00	0.00%	0.00	0.00%	10	327.00	0.00	0.00%	0.00	0.00%	6.00	1.83
21	International Union of Operating Engineers – IUOE Local #4	0	0.00	0.00	0.00%	0.00	0.00%	0.00	0.00%	50	-,	0.00	0.00%	241.50	3.95%	807.00	13.18
22	International Union of Operating Engineers – IUOE Local #5	0	0.00	0.00	0.00%	0.00	0.00%	0.00	0.00%	151	9.00	0.00	0.00%	0.00	0.00%	0.00	0.00
23	International Union of Operating Engineers – IUOE Local #98	21	1,736.00	190.00	10.94%	230.00	13.25%	249.00	14.34% 0.00%	151	30,628.05	1,182.00	3.86%	4,031.05	13.16%	2,010.00	6.56
24	International Union of Operating Engineers – IUOE Local #478	0	0.00	0.00	0.00%	0.00	0.00%	0.00	0.00%	6	168.00 125.50	0.00	0.00%	0.00	0.00%	0.00	0.00
26	International Union of Painters and Allied Trades - IUPAT District #11  International Union of Painters and Allied Trades - IUPAT Local #1333	0	0.00	0.00	0.00%	0.00	0.00%	0.00	0.00%	9	306.50	0.00	0.00%	29.00	9.46%	64.00	20.88
27	Iron Workers District Council of New England	29	3,056.00	414.00	13.55%	455.00	14.89%	361.00	11.81%	108	18,698.00	2,439.50	13.05%	4.687.00	25.07%	1,408.50	7.53
28	Laborers' District Council	1	116.00	0.00	0.00%	116.00	100.00%	0.00	0.00%	21	2,391.00	0.00	0.00%	953.00	39.86%	15.00	0.63
29	Laborer's International Union of North America - LIUNA Building Wreckers Local #1421	0	0.00	0.00	0.00%	0.00	0.00%	0.00	0.00%	184	27,450.75	3,869.25	14.10%	25,938.75	94.49%	0.00	0.00
30	Laborers Local #138	1	9.50	0.00	0.00%	0.00	0.00%	0.00	0.00%	2	46.00	0.00	0.00%	0.00	0.00%	0.00	0.00
31	Laborers Local #151	2	27.00	0.00	0.00%	0.00	0.00%	0.00	0.00%	3	87.50	0.00	0.00%	0.00	0.00%	0.00	0.00
32	Laborers Local #22	2	114.00	0.00	0.00%	0.00	0.00%	51.00	44.74%	17	5,554.50	0.00	0.00%	454.00	8.17%	762.50	13.739
33	Laborers Local #223	0	0.00	0.00	0.00%	0.00	0.00%	0.00	0.00%	3	148.00	0.00	0.00%	54.00	36.49%	0.00	0.00
34	Laborers Local #230	1	80.00	0.00	0.00%	80.00	100.00%	0.00	0.00%	6	375.25	0.00	0.00%	350.75	93.47%	7.50	2.00
35	Laborers Local #243	2	17.50	0.00	0.00%	0.00	0.00%	0.00	0.00%	3	3,207.00	0.00	0.00%	0.00	0.00%	0.00	0.00
36	Laborers Local #39	0	0.00	0.00	0.00%	0.00	0.00%	0.00	0.00%	3	904.00	0.00	0.00%	0.00	0.00%	734.50	81.25
37	Laborers Local #455	1	16.00	0.00	0.00%	16.00	100.00%	0.00	0.00%	16		1,043.50	25.35%	4,116.00	100.00%	0.00	0.00
38	Laborers Local #473	0	0.00	0.00	0.00%	0.00	0.00%	0.00	0.00%	9		0.00	0.00%	2.00	0.18%	0.00	0.00
39	Laborers Local #547	1	88.00	0.00	0.00%	0.00	0.00%	0.00	0.00%	3	590.50	0.00	0.00%	0.00	0.00%	0.00	0.00
40	Laborers Local #596	6	400.00	32.00	8.00%	165.00	41.25%	121.00	30.25%	100	20,599.75	1,842.00	8.94%	5,897.50	28.63%	261.50	1.27
41	Laborers Local #609	2	45.50	0.00	0.00%	0.00	0.00%	0.00	0.00%	9	216.50	0.00	0.00%	16.00	7.39%	0.00	0.00
42	Laborers Local #610	0	0.00	0.00	0.00%	0.00	0.00%	0.00	0.00%	1	4.00	0.00	0.00%	0.00	0.00%	0.00	0.00
43	Laborers Local #611	0	0.00	0.00	0.00%	0.00	0.00%	0.00	0.00%	9	270.50 1,659.50	0.00 32.00	0.00%	270.50 1,659.50	100.00%	0.00	0.00
45	Laborers Local #665 Laborers Local #675	0	0.00	0.00	0.00%	0.00	0.00%	0.00	0.00%	1	1,659.50	0.00	0.00%	1,659.50	100.00%	0.00	0.00
46	Laborers Local #80 [Tunnel Workers]	0	0.00	0.00	0.00%	0.00	0.00%	0.00	0.00%	4	338.50	0.00	0.00%	8.00	2.36%	41.00	12.11
47	Laborers Local #999	57	4,050.00	593.00	14.64%	1,104.00	27.26%	471.50	11.64%	319	65,144.35	8,751.10	13.43%	21,198.25	32.54%	8,109.50	12.11
48	Massachusetts Laborers' District Council	0	0.00	0.00	0.00%	0.00	0.00%	0.00	0.00%	6	,	0.00	0.00%	85.00	21.25%	0.00	0.00
49	NY Bricklayers #2	0	0.00	0.00	0.00%	0.00	0.00%	0.00	0.00%	1	4.00	0.00	0.00%	0.00	0.00%	0.00	0.00
50	Operating Engineers Local #4	2	151.00	0.00	0.00%	0.00	0.00%	0.00	0.00%	11	594.50	0.00	0.00%	0.00	0.00%	0.00	0.00
51	Operating Engineers Local #478	0	0.00	0.00	0.00%	0.00	0.00%	0.00	0.00%	4	329.50	0.00	0.00%	139.50	42.34%	0.00	0.00
52	Painters and Allied Trades District Council #35	0	0.00	0.00	0.00%	0.00	0.00%	0.00	0.00%	24	2,717.50	0.00	0.00%	164.50	6.05%	0.00	0.00
53	Pile Drivers Local #56	0	0.00	0.00	0.00%	0.00	0.00%	0.00	0.00%	19	2,114.00	0.00	0.00%	468.50	22.16%	180.50	8.54
54	Plasterers and Cement Masons Local #534	0	0.00	0.00	0.00%	0.00	0.00%	0.00	0.00%	13	317.00	0.00	0.00%	52.50	16.56%	21.00	6.62
55	Plumbers & Pipefitters #104	22	1,847.50	192.00	10.39%	356.50	19.30%	168.00	9.09%	87	19,792.50	1,301.50	6.58%	2,354.50	11.90%	513.00	2.59
56	Roofers #248	0	0.00	0.00	0.00%	0.00	0.00%	0.00	0.00%	30		0.00	0.00%	206.00	13.59%	26.00	1.72
57	Sheet Metal Workers #17	0	0.00	0.00	0.00%	0.00	0.00%	0.00	0.00%	4	116.00	0.00	0.00%	0.00	0.00%	0.00	0.00
58	Sheet Metal Workers #40	0	0.00	0.00	0.00%	0.00	0.00%	0.00	0.00%	2	436.00	0.00	0.00%	0.00	0.00%	0.00	0.00
59	Sheet Metal Workers #63	0	0.00	0.00	0.00%	0.00	0.00%	0.00	0.00%	26		294.00	10.27%	24.00	0.84%	38.00	1.33
60	Sprinkler Fitters #669	2	76.00	0.00	0.00%	38.00	50.00%	0.00	0.00%	17	,	0.00	0.00%	447.00	24.24%	0.00	0.00
61	Teamsters' #404	0	0.00	0.00	0.00%	0.00	0.00%	0.00	0.00%	1.055	945.50	114.50	12.11%	16.00	1.69%	0.00	0.0
Subtotal - Other Un	ions	308	24,756.61	2,318.50	9.37%	4,675.18	18.88%	2,350.75	9.50%	1,955	339,194.76	29,588.10	8.72%	98,333.33	28.99%	30,233.25	8.91
	On Cita Dasian /Managament	7.5	7.071.50	1 172 75	14.010	1 274 50	16 100/	002.25	11 210	261	100 201 15	10 405 75	14.4104	12 442 00	10.400/	10 500 55	14.4
62	On-Site Design / Management	75 383	7,871.50 <b>32,628.11</b>	1,173.75 <b>3,492.25</b>	14.91% <b>10.70%</b>	1,274.50 <b>5,949.68</b>	16.19% 18.23%	882.25 3,233,00	11.21% <b>9.91%</b>	264 2,219	128,301.15 <b>467,495.91</b>	18,485.75 48,073.85	14.41% 10.28%	13,442.90 111,776.23	10.48% 23.91%		14.44 10.43
Total		383	32,028.11	3,494.43	10./0%	5,949.08	10.23%	3,433.00	9.91%	2,219	407,495.91	40,0/3.83	10.28%	111,//0.23	43.91%	40,/33.80	10.4.

Totals - Overall										
Group Project Goals Project To Date										
Women	6.90%	10.28%	3.38%							
Minority	15.30%	23.91%	8.61%							
Veteran	8.00%	10.43%	2.43%							

Notes:
(1) Statistics include all workforce reports that were received by MGM as of January 31, 2017.
(2) The total number of unique union workers that have worked on site is approximately 1,792. The 1,955 union workers identified above includes workers that have worked for multiple companies and/or multiple unions.